Direct Evidence of <u>Photochemistry</u> in an Exoplanet Atmosphere

Shang-Min Tsai^{1,2*}, Elspeth K. H. Lee³, Diana Powell⁴, Peter Gao⁵, Xi Zhang⁶, Julianne Moses⁷, Eric Hébrard⁸, Olivia Venot⁹, Vivien Parmentier¹⁰, Sean Jordan¹², Renyu Hu^{13,14}, Munazza K. Alam⁵, Lili Alderson¹⁵, Natalie M. Batalha¹⁶, Jacob L. Bean¹⁷, Björn Benneke¹⁸, Carver J. Bierson¹⁹, Ryan P. Brady²⁰, Ludmila Carone²¹, Aarynn L. Carter¹⁶, Katy L. Chubb²³, Julie Inglis^{14,24}, Jérémy Leconte²⁵, Mercedes Lopez-Morales⁴, Yamila Miguel^{26,27}, Karan Molaverdikhani^{28,29}, Zafar Rustamkulov³⁰, David K. Sing^{30,24}, Kevin B. Stevenson³², Hannah R Wakeford¹⁵, Jeehyun Yang¹³, Keshav Aggarwal³⁴, Robin Baeyens³⁵, Saugata Barat³⁵, Miguel de Val Borro³⁶, Tansu Daylan^{37,38}, Jonathan J. Fortney¹⁶, Kevin France³⁹, Jayesh M Goyal⁴⁰, David Grant¹⁵, James Kirk^{4,41,42}, Laura Kreidberg⁴³, Amy Louca²⁶, Sarah E. Moran⁴⁵, Sagnick Mukherjee¹⁶, Evert Nasedkin⁴³, Kazumasa Ohno¹⁶, Benjamin V. Rackham^{46,47,48}, Seth Redfield⁴⁹, Jake Taylor^{1,18}, Pascal Tremblin⁵⁰, Channon Visscher^{7,51}, Nicole L. Wallack^{5,14}, Luis Welbanks^{19,52}, Allison Youngblood⁵³, Eva-Maria Ahrer^{54,56}, Natasha E. Batalha⁵⁷, Patrick Behr³⁹, Zachory K. Berta-Thompson⁵⁸, Jasmina Blecic^{59,60}, S.L. Casewell⁶¹, Ian J.M. Crossfield⁶², Nicolas Crouzet²⁶, Patricio E. Cubillos^{63,21}, Leen Decin⁶⁴, Jean-Michel Désert³⁵, Adina D. Feinstein^{17,65}, Neale P. Gibson⁶⁷, Joseph Harrington⁶⁸, Keivn Heng^{28,56}, Thomas Henning⁴³, Eliza M.-R. Kempton⁶⁹, Jessica Krick⁷⁰, Pierre-Olivier Lagage⁵⁰, Monika Lendl⁷¹, Michael Line¹⁹, Joshua D. Lothringer⁷², Megan Mansfield^{73,52}, N. J. Mayne⁷⁴, Thomas Mikal-Evans⁴³, Enric Palle⁷⁵, Everett Schlawin⁷³, Oliver Shorttle¹², Peter J. Wheatley^{54,56} and Sergei N. Yurchenko²⁰

*Corresponding author(s). E-mail(s): shang-min.tsai@physics.ox.ac.uk All author affiliations are listed at the end of the paper.

Abstract

Photochemistry is a fundamental process of planetary atmospheres that is integral to habitability, atmospheric composition and stability, and aerosol formation [1]. However, no unambiguous photochemical products have been detected in exoplanet atmospheres to date. Here we show that photochemically produced sulphur dioxide (SO_2) is present in the atmosphere of the hot, giant exoplanet WASP-39b, as constrained by data from the JWST Transiting Exoplanet Early Release Science Program [2, 3] and informed by a suite of photochemical models. We find that SO_2 is produced by successive oxidation of sulphur radicals freed when hydrogen sulphide (H₂S) is destroyed. The SO_2 distribution computed by the photochemical models robustly explains the 4.05 μ m spectral feature seen in JWST transmission spectra [4] [Rustamkulov et al.(submitted), Alderson et al.(submitted)] and leads to observable features at ultraviolet and thermal infrared wavelengths not available from the current observations. The sensitivity of the SO₂ feature to the enrichment of heavy elements in the atmosphere ("metallicity") suggests that it can be used as a powerful tracer of atmospheric properties, with our results implying a metallicity of $\sim 10 \times$ solar for WASP-39b. Through providing improved constraints on bulk metallicity and sulphur abundance, the detection of SO_2 opens a new avenue for the investigation of giant-planet formation. Our work demonstrates that sulphur photochemistry may be readily observable for exoplanets with super-solar metallicity and equilibrium temperatures $\gtrsim 750$ K. The confirmation of photochemistry through the agreement between theoretical predictions and observational data is pivotal for further atmospheric characterisation studies.

WASP-39b is a 1.27-Jupiter-radii, Saturn-mass (0.28 M_J) gas giant exoplanet with an equilibrium temperature of ~1100 K [5], typical of the class of "hot Jupiter" exoplanets. Its host star, WASP-39 (G8 type), has a solar-like metallicity ([Fe/H] = -0.01 ± 0.04) and carbon-to-oxygen (C/O) ratio (0.46 ± 0.09) [6]. JWST observed WASP-39b as part of its Transiting Exoplanet Early Release Science Program (ERS Program 1366), with the goal of elucidating its atmospheric composition [2, 3]. Data from the NIRSpec PRISM and NIR-Spec G395H instrument modes revealed a distinct absorption feature between 4.0 and 4.2 μ m, peaking at around 4.05 μ m that could not be explained by atmospheric radiative-convective-thermochemical equilibrium models with metallicity and C/O values typically assumed of gas giant planets orbiting Sun-like stars (1–100× Solar and 0.3–0.9, respectively; [Rustamkulov et al.(submitted), Alderson et al.(submitted)]). A search for gases with absorption features at wavelengths similar to that of the observed feature revealed sulphur dioxide (SO_2) as a possible candidate, although its presence and abundance were not yet supported by physics and chemistry models.

Sulphur shares some chemical similarities to oxygen but uniquely forms various compounds with a wide range of oxidation states (-2 to +6; [7]). While SO₂ is ubiquitously outgassed and associated with volcanism on terrestrial worlds (e.g., Earth, Venus, and Jupiter's satellite Io), the source of SO_2 is fundamentally different on gas giants. Under thermochemical equilibrium in the deep atmosphere, sulphur chiefly exists in the reduced form, such that hydrogen sulphide (H₂S) is the primary sulphur reservoir in a hydrogen/helium-dominated gas giant [8–11]. At the temperature of WASP-39b, the equilibrium mixing ratio of SO₂ in the observable part of the atmosphere is less than $\sim 10^{-12}$ for $10 \times$ solar metallicity and less than $\sim 10^{-9}$ for even $100 \times$ solar metallicity (see Extended Data Fig. 1). This equilibrium abundance of SO₂ is several orders of magnitude smaller than the values needed to produce the spectral feature observed by JWST (volume mixing ratios of 10^{-6} - 10^{-5}) [Rustamkulov et al.(submitted), Alderson et al.(submitted)]. In contrast, under UV irradiation, SO_2 can be oxidised from H_2S as a photochemical product. H and OH radicals, generated by photolysis processes, are key to liberating SH radicals and atomic S from H_2S and subsequently oxidising them to SO and SO_2 . While previous photochemical modelling studies have shown that substantial SO₂ can be produced in hydrogen-rich exoplanet atmospheres in this way [10, 12– 14], the extent to which such a model could reproduce the current WASP-39b observations remained unverified.

We have performed several independent¹, cloud-free 1D photochemical model calculations of WASP-39b using the ATMO², ARGO, KINETICS and VULCAN codes (see Methods for model details). All models included sulphur kinetic chemical networks and were run using the same vertical temperaturepressure profiles of the eastern and western terminators adopted from a 3D WASP-39b atmospheric simulation with the Exo-FMS general circulation model (GCM; see Extended Data Figs. 2 and 3) [16]. Atmospheric mixing was parameterised using eddy diffusion coefficients based on the averaged vertical wind from the GCM. The spectrum of the star, WASP-39, extending through the ultraviolet and X-ray region, was obtained by combining observed WASP-39 spectra in the optical (295 - 700 nm) with constructed spectra at shorter wavelengths composed of different NUV (230 - 295 nm) and XUV/FUV (<230 nm) components from stars with similar spectral types and activity indicators (Extended Data Fig. 3). We computed the transmission spectra derived from our photochemical model results using gCMCRT [17] and the ExoAmes hightemperature SO_2 line list [18]. The nominal models assumed a metallicity of $10 \times \text{ solar } [19]$ with a solar C/O ratio (C/O = 0.55) while we explored the sensitivity to atmospheric properties.

¹Different chemical networks, kinetics data, and numerical design.

²Adopting the thermal kinetics from VULCAN's C–H–N–O–S network (https://github.com/ exoclime/VULCAN/blob/master/thermo/SNCHO_photo_network.txt) and the photochemistry scheme in [15] with additional photolysis for sulphur species.

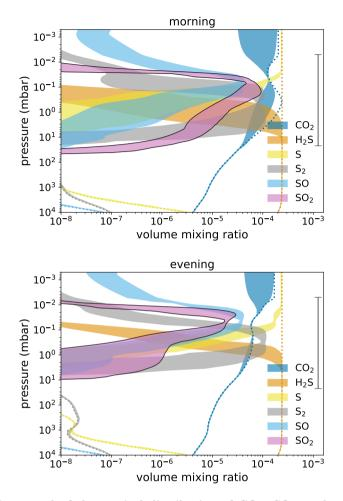


Fig. 1 The spread of the vertical distribution of CO_2 , SO_2 , and several key sulphur species at the limbs predicted by photochemical models. The colourshaded areas indicate the span (enclosed by the maximum and minimum values) of volume mixing ratios (VMR) of CO_2 (blue), SO_2 (pink with black borders), and other key sulphur species (H₂S: orange; S: yellow; S₂: grey; and SO: light blue) computed by an ensemble of photochemical models (ARGO, ATMO, KINETICS, and VULCAN) for the morning (top) and evening (bottom) terminators. The thermochemical equilibrium VMRs are indicated by the dotted lines, with SO_2 not within the x-axis range due to its very low abundance in thermochemical equilibrium. The range bar on the right represents the main pressure ranges of the atmosphere probed by JWST NIRSpec spectroscopy. Photochemistry produces SO_2 and other sulphur species above the 1 mbar level with abundances several orders of magnitude greater than those predicted by thermochemical equilibrium.

The peak mixing ratios of the major sulphur species produced by the different photochemical models are largely consistent with each other to within an order of magnitude, as shown in Figure 1. The SO₂ mixing ratio profiles are highly variable with altitude and strongly peaked at 0.01–1 mbar with a value of 10–100 ppm. SO₂ (along with CO₂) is more favoured at the colder morning terminator (see Methods for the circulation induced temperature differences between the two terminators) where H₂S is less stable against reaction with atomic H at depth (with SO₂ abundance peak of 50–90 ppm at the morning terminator and 15–30 ppm at the evening terminator). While the peak SO₂ abundance from the photochemical models is greater than that estimated from fitting to the PRISM and G395H data, which assumed vertically constant mixing ratios of \approx 1–10 ppm and \approx 2.5–4.6 ppm, respectively, the column integrated number densities above 10 mbar are highly consistent (see Methods). Our models indicate that S, S₂, and SO, which are precursors of SO₂, also reach high abundances in the upper atmosphere above the pressure level where H₂S is destroyed. Nevertheless, they are not expected to manifest observable spectral features in the PRISM/G395H wavelength range.

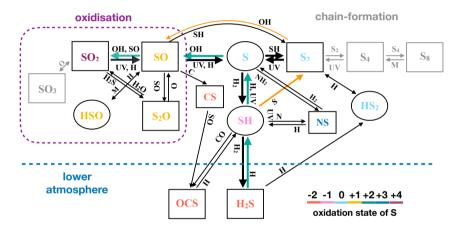


Fig. 2 A simplified schematic illustration of the chemical pathways of sulphur species. H_2S , which is the stable sulphur-bearing molecule at thermochemical equilibrium in an H_2 atmosphere, readily reacts with atomic H to form SH radicals and subsequently atomic S in the photochemical region (above ~ 0.1 mbar). Reaction of S with photochemically-generated OH then produces SO, which is further oxidized to SO₂. The thick arrows denote efficient reactions and M denotes any third body. Inefficient reactions and inactive paths in the temperature regime of WASP-39b are greyed out. The cyan arrows mark the main path from H_2S to SO₂ whereas the orange arrows mark the path important at higher pressures. Sulphur species are colour-coded by the oxidation states of S. Rectangles indicate stable molecules while ovals indicate free radicals.

The important pathways of sulphur kinetics in WASP-39b's atmosphere from our models are summarised in Figure 2. The photochemical production paths of SO_2 from H_2S around the SO_2 peak are as follows:

$$H_{2}O \xrightarrow{n\nu} OH + H$$

$$H_{2}O + H \longrightarrow OH + H_{2}$$

$$H_{2}S + H \longrightarrow SH + H_{2}$$

$$SH + H \longrightarrow S + H_{2}$$

$$SH + H \longrightarrow SO + H$$

$$SO + OH \longrightarrow SO_{2} + H$$

$$net : H_{2}S + 2 H_{2}O \longrightarrow SO_{2} + 3 H_{2}$$

$$(1)$$

Water photolysis in (1) is an important source of atomic H that initiates the pathway. The last step of oxidising SO into SO₂ is generally the rate-limiting step. The oxidisation of SO and photolysis of SO₂ account for the main sources and sinks of SO₂, which lead to altitude-varying distribution that peaks around 0.1 mbar (see Extended Data Fig. 4). At high pressures, reactions involving S₂ become important in oxidising S with less available OH, which is more important in the morning limb where the SO₂ production extends deeper to around 10 mbar. For example, the S and SH first react to form S₂ by SH + S \longrightarrow H + S₂ before getting oxidised through S₂ + OH \longrightarrow SO + SH. The scheme is similar to (1) except SH plays the role of catalyst to oxidise S into SO while SO can also self-react to form SO₂ in this regime³. The growth of elemental sulphur allotropes effectively stops at S₂ for temperatures higher than ~ 750 K [12, 14].

Figure 3 shows the morning/evening averaged transmission spectra resulting from the different photochemical models. All models are able to reproduce the strength and shape of the 4.05 μ m SO₂ feature seen in the NIRSpec PRISM and G395H modes, although the SO_2 feature appears slightly weaker in the G395H mode. The scatter in the model spectra is on par with the uncertainties of the data, and is attributed to the spread in the vertical VMR structure of SO_2 and CO_2 produced by each model (Fig. 1). Also shown in Fig. 3 are the predicted spectra in the MIRI LRS wavelength range (5–12 μ m), which exhibit prominent SO₂ features around 7.5 μ m and 8.8 μ m as well as an upward slope redward of 12 μ m due to CO₂. In addition, our models predict a strong UV $(0.2-0.38 \ \mu m)$ transmission signal from the presence of S species: H₂S, S₂, SO₂, and SH produce a sharp opacity gradient shortward of 0.38 μ m (Extended data Fig. 7). The discrepancy between the models and previous HST STIS and VLT FORS2 observations [21] (see Fig. 3) within 0.38–0.5 μ m could be potentially due to enhanced UV opacities at high temperatures and/or aerosol particles. Further characterization of the sulphur species spectral features in the UV is promising with the scheduled HST/UVIS observation (Program 17162, PIs Rustamkulov & Sing).

 $^{^{3}}$ We note that the paths presented in this section are based on VULCAN output. While detailed reactions might differ between different photochemical models, the major paths remain robust.

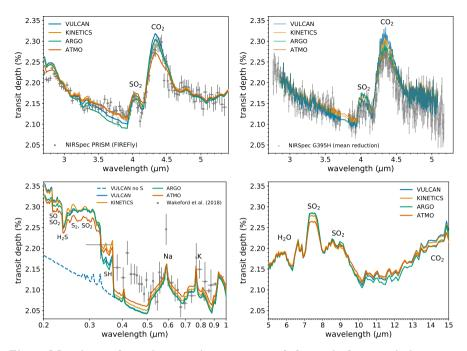


Fig. 3 Morning and evening terminator averaged theoretical transmission spectra generated from 1D photochemical model results. Top left: Comparison to the NIRSpec PRISM FIREFly reduction (Rustamkulov et al.(submitted)). Top right: Comparison to the NIRSpec G395H weighted-mean reduction (Alderson et al.(submitted)). Bottom left: Comparison to the current HST and VLT/FORS2 optical wavelength data [20, 21], the models show pronounced features at UV wavelengths due to sulphur species compared to the model without S bearing species (dashed blue line). Bottom right: Predicted spectra across the MIRI LRS wavelength range.

 SO_2 has recently been suggested as a promising tracer of metallicity in giant exoplanet atmospheres [22]. In order to evaluate the robustness of our photochemical models and reveal trends in atmospheric properties, we have conducted sensitivity tests using VULCAN where we vary the atmospheric metallicity, temperature, and vertical mixing (see Methods for details and further tests on C/O and stellar UV flux). The left panel of Figure 4 summarises these results for SO_2 , along with H_2O and CO_2 , which are more commonly used as proxies for atmospheric metallicity [10, 23–25]. Overall, the average abundance of SO_2 in the pressure region relevant for such observation is not strongly sensitive to temperature or vertical mixing once SO_2 has reached observable ppm levels and is mildly sensitive to C/O (see Extended Fig. 5). In contrast, SO_2 shows an either similar or stronger dependence on metallicity, compared to H_2O and CO_2 . This sensitivity to metallicity can be understood from the net reaction (1), where it takes one molecule of H_2S and two molecules of H_2O to make one SO_2 . While SO_2 can be further oxidised into SO_3 , which requires additional oxygen, SO₃ is rarely produced to an observable level in an

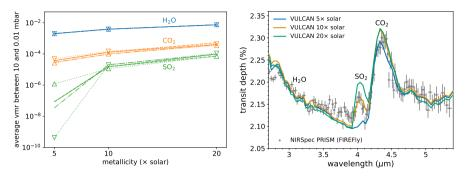


Fig. 4 The metallicity trends for H_2O , CO_2 , SO_2 and the synthetic spectra of WASP-39b with varying metallicity. The left panel shows the averaged VMR in the atmosphere between 10 and 0.01 mbar probed by transmission spectroscopy as a function of atmospheric metallicity. The nominal model is shown in solid lines, whereas the eddy diffusion coefficient (K_{zz}) scaled by 0.1 and 10 are shown in dashed and dashed-dotted lines, respectively. The models with the whole temperature increased and decreased by 50 K are indicated by the upward and downward facing triangles connected by dotted lines respectively. The right panel displays the morning and evening terminator-averaged theoretical transmission spectra with different metallicities (relative to solar value) compared with the NIRSpec observation.

H₂-dominated atmosphere. Therefore, SO₂ can be an ideal tracer of heavy element enrichment for giant planets, with given constraints on the temperature and stellar FUV flux. The applicability of SO₂ as a tracer of metallicity is further shown in the right panel of Figure 4, where the increase in the SO₂ feature amplitude between $5 \times$ and $20 \times$ solar metallicity is much greater than that of CO₂ and H₂O. As such, retrieval analyses seeking to evaluate the atmospheric metallicity of warm giant exoplanets can substantially benefit from both CO₂ and SO₂ measurements.

Our results demonstrate the importance of considering photochemistryand sulphur chemistry in particular—in warm exoplanet atmospheres when interpreting exoplanet atmospheric observations. Exoplanet photochemistry has been investigated using numerical models since the detection of an atmosphere on a transiting exoplanet [26, 27]. A diverse set of subsequent studies elucidated the interplay of carbon, oxygen, nitrogen, hydrogen, and sulphur under the action of high energy photons for a variety of planet classes [e.g. 12, 14, 28–34]. These works have shown that hydrocarbons, cyanides or nitriles, and other organic compounds, along with sulphur oxides are likely present and potentially observable in warm exoplanet atmospheres. It has been further pointed out that sulphur can impact other nonsulphur species, such as atomic H, CH_4 , and NH_3 ([13, 14]; also see Extended Fig. 6). A transition in photochemical production of sulphur allotropes to sulphur oxides as temperatures increase past ~ 750 K has been theoretically predicted [12, 14], with observable features in the UV (Fig. 3 and Extended Fig. 7). At temperatures higher than that of WASP-39b, SH and SO may become relatively more abundant than SO_2 [10, 13, 14]. Observing these compositional variations with temperature in H₂-dominated atmospheres, modulated by the atmospheric metallicity, could

substantially improve our understanding of high-temperature chemical networks and atmospheric properties. While the suite of photochemical models in this study shows consistent results and can robustly explain the observed sulphur feature, the observational effort should also be complemented by a more accurate determination of key chemical reaction rate constants and UV cross sections at the relevant temperatures [e.g., 35, 36] as well as photochemical modelling develop beyond 1D that include horizontal transport [e.g., 37, 38].

The accessibility of sulphur species in exoplanet atmospheres through the aid of photochemistry allows for a new window into planet formation processes, whereas in the Solar System gas giants, the temperature is sufficiently low that sulphur is condensed out as either H₂S clouds or together with NH₃ as ammonium hydrosulphide (NH₄SH) clouds [39] making it more difficult to observe. Sulphur has been detected in protoplanetary discs [40] where it may be primarily in refractory form [41]. As such, sulphur may not undergo the level of processing inherent in the evolution of more volatile species, making it a preferred reference element when tracing the formation history of solar system objects through analysis of elemental ratios [42–44]. Such efforts for warm giant exoplanets are now a possibility thanks to the observability of photochemically produced SO₂ [45]. The improved constraints on bulk planetary metallicity provided by the observable SO₂ feature further provides information on planet formation histories such as the accretion of solid material [46]. Thus, the detection of SO₂ offers valuable new insights into planet formation.

Data Availability. The data used in this paper are associated with JWST program ERS 1366 and are available from the Mikulski Archive for Space Telescopes (https://mast.stsci.edu).

Code Availability.

The codes VULCAN and gCMCRT used in this work to simulate composition and produce synthetic spectra are publicly available: VULCAN^[14, 47] (https://github.com/exoclime/VULCAN) gCMCRT^[17] (https://github.com/ELeeAstro/gCMCRT)

The chemical networks used by other photochemical models in this study will be available on Zenodo after publication.

Acknowledgments. This work is based on observations made with the NASA/ESA/CSA JWST. The data were obtained from the Mikulski Archive for Space Telescopes at the Space Telescope Science Institute, which is operated by the Association of Universities for Research in Astronomy, Inc., under NASA contract NAS 5-03127 for JWST. These observations are associated with program JWST-ERS-01366. Support for program JWST-ERS-01366 was provided by NASA through a grant from the Space Telescope Science Institute, which is operated by the Association of Universities for Research in Astronomy, Inc., under NASA contract NAS 5-03127. S.-M.T. is supported by the European community through the ERC advanced grant EXOCON-DENSE (#740963; PI: R.T. Pierrehumbert). E.K.H.L. is supported by the SNSF Ambizione Fellowship grant (#193448). X.Z. is supported by NASA Exoplanet Research grant 80NSSC22K0236. O.V. acknowledges funding from the ANR project 'EXACT' (ANR-21-CE49-0008-01), from the Centre National d'Études Spatiales (CNES), and from the CNRS/INSU Programme National de Planétologie (PNP). LD acknowledges support from the European Union H2020-MSCA-ITN-2109 under Grant no. 860470 (CHAMELEON) and the KU Leuven IDN/19/028 grant Escher.

References

- Yung, Y.L., DeMore, W.B.: Photochemistry of Planetary Atmospheres. Oxford University Press, New York (1999)
- [2] Stevenson, K.B., Lewis, N.K., Bean, J.L., Beichman, C., Fraine, J., Kilpatrick, B.M., Krick, J.E., Lothringer, J.D., Mandell, A.M., Valenti, J.A., Agol, E., Angerhausen, D., Barstow, J.K., Birkmann, S.M., Burrows, A., Charbonneau, D., Cowan, N.B., Crouzet, N., Cubillos, P.E., Curry, S.M., Dalba, P.A., de Wit, J., Deming, D., Désert, J.-M., Doyon, R., Dragomir, D., Ehrenreich, D., Fortney, J.J., García Muñoz, A., Gibson, N.P., Gizis, J.E., Greene, T.P., Harrington, J., Heng, K., Kataria, T., Kempton, E.M.-R., Knutson, H., Kreidberg, L., Lafrenière, D., Lagage, P.-O., Line, M.R., Lopez-Morales, M., Madhusudhan, N., Morley, C.V., Rocchetto, M., Schlawin, E., Shkolnik, E.L., Shporer, A., Sing, D.K., Todorov, K.O., Tucker, G.S., Wakeford, H.R.: Transiting Exoplanet Studies and Community Targets for JWST's Early Release Science Program. PASP 128(967), 094401 (2016) arXiv:1602.08389 [astro-ph.EP]. https://doi.org/10.1088/1538-3873/128/967/094401
- [3] Bean, J.L., Stevenson, K.B., Batalha, N.M., Berta-Thompson, Z., Kreidberg, L., Crouzet, N., Benneke, B., Line, M.R., Sing, D.K., Wakeford, H.R., Knutson, H.A., Kempton, E.M.-R., Désert, J.-M., Crossfield, I., Batalha, N.E., de Wit, J., Parmentier, V., Harrington, J., Moses, J.I., Lopez-Morales, M., Alam, M.K., Blecic, J., Bruno, G., Carter, A.L., Chapman, J.W., Decin, L., Dragomir, D., Evans, T.M., Fortney, J.J., Fraine, J.D., Gao, P., García Muñoz, A., Gibson, N.P., Goyal, J.M., Heng, K., Hu, R., Kendrew, S., Kilpatrick, B.M., Krick, J., Lagage, P.-O., Lendl, M., Louden, T., Madhusudhan, N., Mandell, A.M., Mansfield, M., May, E.M., Morello, G., Morley, C.V., Nikolov, N., Redfield, S., Roberts, J.E., Schlawin, E., Spake, J.J., Todorov, K.O., Tsiaras, A., Venot, O., Waalkes, W.C., Wheatley, P.J., Zellem, R.T., Angerhausen, D., Barrado, D., Carone, L., Casewell, S.L., Cubillos, P.E., Damiano, M., de Val-Borro, M., Drummond, B., Edwards, B., Endl, M., Espinoza, N., France, K., Gizis, J.E., Greene, T.P., Henning, T.K., Hong, Y., Ingalls, J.G., Iro, N., Irwin, P.G.J., Kataria, T., Lahuis, F., Leconte, J., Lillo-Box, J., Lines, S., Lothringer, J.D., Mancini, L., Marchis, F., Mayne, N., Palle, E., Rauscher, E., Roudier, G., Shkolnik, E.L., Southworth, J., Swain, M.R., Taylor, J., Teske, J., Tinetti, G., Tremblin, P., Tucker,

G.S., van Boekel, R., Waldmann, I.P., Weaver, I.C., Zingales, T.: The Transiting Exoplanet Community Early Release Science Program for JWST. PASP **130**(993), 114402 (2018) arXiv:1803.04985 [astro-ph.EP]. https://doi.org/10.1088/1538-3873/aadbf3

- [4] The JWST Transiting Exoplanet Community Early Release Science Team, Ahrer, E.-M., Alderson, L., Batalha, N.M., Batalha, N.E., Bean, J.L., Beatty, T.G., Bell, T.J., Benneke, B., Berta-Thompson, Z.K., Carter, A.L., Crossfield, I.J.M., Espinoza, N., Feinstein, A.D., Fortney, J.J., Gibson, N.P., Goyal, J.M., Kempton, E.M.-R., Kirk, J., Kreidberg, L., López-Morales, M., Line, M.R., Lothringer, J.D., Moran, S.E., Mukherjee, S., Ohno, K., Parmentier, V., Piaulet, C., Rustamkulov, Z., Schlawin, E., Sing, D.K., Stevenson, K.B., Wakeford, H.R., Allen, N.H., Birkmann, S.M., Brande, J., Crouzet, N., Cubillos, P.E., Damiano, M., Désert, J.-M., Gao, P., Harrington, J., Hu, R., Kendrew, S., Knutson, H.A., Lagage, P.-O., Leconte, J., Lendl, M., MacDonald, R.J., May, E.M., Miguel, Y., Molaverdikhani, K., Moses, J.I., Murray, C.A., Nehring, M., Nikolov, N.K., Petit dit de la Roche, D.J.M., Radica, M., Roy, P.-A., Stassun, K.G., Taylor, J., Waalkes, W.C., Wachiraphan, P., Welbanks, L., Wheatley, P.J., Aggarwal, K., Alam, M.K., Banerjee, A., Barstow, J.K., Blecic, J., Casewell, S.L., Changeat, Q., Chubb, K.L., Colón, K.D., Coulombe, L.-P., Daylan, T., de Val-Borro, M., Decin, L., Dos Santos, L.A., Flagg, L., France, K., Fu, G., García Muñoz, A., Gizis, J.E., Glidden, A., Grant, D., Heng, K., Henning, T., Hong, Y.-C., Inglis, J., Iro, N., Kataria, T., Komacek, T.D., Krick, J.E., Lee, E.K.H., Lewis, N.K., Lillo-Box, J., Lustig-Yaeger, J., Mancini, L., Mandell, A.M., Mansfield, M., Marley, M.S., Mikal-Evans, T., Morello, G., Nixon, M.C., Ortiz Ceballos, K., Piette, A.A.A., Powell, D., Rackham, B.V., Ramos-Rosado, L., Rauscher, E., Redfield, S., Rogers, L.K., Roman, M.T., Roudier, G.M., Scarsdale, N., Shkolnik, E.L., Southworth, J., Spake, J.J., E Steinrueck, M., Tan, X., Teske, J.K., Tremblin, P., Tsai, S.-M., Tucker, G.S., Turner, J.D., Valenti, J.A., Venot, O., Waldmann, I.P., Wallack, N.L., Zhang, X., Zieba, S.: Identification of carbon dioxide in an exoplanet atmosphere. arXiv e-prints, 2208–11692 (2022) arXiv:2208.11692 [astro-ph.EP]
- [5] Faedi, F., Barros, S.C.C., Anderson, D.R., Brown, D.J.A., Collier Cameron, A., Pollacco, D., Boisse, I., Hébrard, G., Lendl, M., Lister, T.A., Smalley, B., Street, R.A., Triaud, A.H.M.J., Bento, J., Bouchy, F., Butters, O.W., Enoch, B., Haswell, C.A., Hellier, C., Keenan, F.P., Miller, G.R.M., Moulds, V., Moutou, C., Norton, A.J., Queloz, D., Santerne, A., Simpson, E.K., Skillen, I., Smith, A.M.S., Udry, S., Watson, C.A., West, R.G., Wheatley, P.J.: WASP-39b: a highly inflated Saturn-mass planet orbiting a late G-type star. A&A 531, 40 (2011) arXiv:1102.1375 [astro-ph.EP]. https://doi.org/10.1051/ 0004-6361/201116671

- [6] Polanski, A.S., Crossfield, I.J.M., Howard, A.W., Isaacson, H., Rice, M.: Chemical Abundances for 25 JWST Exoplanet Host Stars with KeckSpec. Research Notes of the American Astronomical Society 6(8), 155 (2022) arXiv:2207.13662 [astro-ph.EP]. https://doi.org/10.3847/ 2515-5172/ac8676
- [7] Seinfeld, J.H., Pandis, S.N.: Atmospheric Chemistry and Physics: from Air Pollution to Climate Change. John Wiley & Sons, Inc., Hoboken, NJ (2016)
- [8] Atreya, S.K., Wong, M.H., Owen, T.C., Mahaffy, P.R., Niemann, H.B., de Pater, I., Drossart, P., Encrenaz, T.: A comparison of the atmospheres of jupiter and saturn: deep atmospheric composition, cloud structure, vertical mixing, and origin. Planetary and Space Science 47(10), 1243– 1262 (1999). https://doi.org/10.1016/S0032-0633(99)00047-1
- [9] Visscher, C., Lodders, K., Fegley, J. Bruce: Atmospheric Chemistry in Giant Planets, Brown Dwarfs, and Low-Mass Dwarf Stars. II. Sulfur and Phosphorus. ApJ 648(2), 1181–1195 (2006) arXiv:astro-ph/0511136 [astro-ph]. https://doi.org/10.1086/506245
- [10] Zahnle, K., Marley, M.S., Freedman, R.S., Lodders, K., Fortney, J.J.: ATMOSPHERIC SULFUR PHOTOCHEMISTRY ON HOT JUPITERS. The Astrophysical Journal 701(1), 20–24 (2009). https: //doi.org/10.1088/0004-637x/701/1/120
- [11] Wang, D., Miguel, Y., Lunine, J.: Modeling Synthetic Spectra for Transiting Extrasolar Giant Planets: Detectability of H₂S and PH₃ with the James Webb Space Telescope. ApJ 850(2), 199 (2017) arXiv:1711.00191 [astro-ph.EP]. https://doi.org/10.3847/1538-4357/aa978e
- [12] Zahnle, K., Marley, M.S., Morley, C.V., Moses, J.I.: PHOTOLYTIC HAZES IN THE ATMOSPHERE OF 51 ERI b. The Astrophysical Journal 824(2), 137 (2016). https://doi.org/10.3847/0004-637x/824/2/ 137
- Hobbs, R., Rimmer, P.B., Shorttle, O., Madhusudhan, N.: Sulfur chemistry in the atmospheres of warm and hot Jupiters. MNRAS 506(3), 3186–3204 (2021) arXiv:2101.08327 [astro-ph.EP]. https://doi.org/10. 1093/mnras/stab1839
- [14] Tsai, S.-M., Malik, M., Kitzmann, D., Lyons, J.R., Fateev, A., Lee, E., Heng, K.: A comparative study of atmospheric chemistry with VULCAN. The Astrophysical Journal 923(2), 264 (2021). https://doi.org/10.3847/ 1538-4357/ac29bc
- [15] Venot, O., Cavalié, T., Bounaceur, R., Tremblin, P., Brouillard, L.,

Lhoussaine Ben Brahim, R.: New chemical scheme for giant planet thermochemistry. Update of the methanol chemistry and new reduced chemical scheme. A&A **634**, 78 (2020) arXiv:1912.07246 [astro-ph.EP]. https://doi.org/10.1051/0004-6361/201936697

- [16] Lee, E.K.H., Parmentier, V., Hammond, M., Grimm, S.L., Kitzmann, D., Tan, X., Tsai, S.-M., Pierrehumbert, R.T.: Simulating gas giant exoplanet atmospheres with Exo-FMS: Comparing semi-grey, picket fence and correlated-k radiative-transfer schemes. MNRAS 000, 1–17 (2021) arXiv:2106.11664
- [17] Lee, E.K.H., Wardenier, J.P., Prinoth, B., Parmentier, V., Grimm, S.L., Baeyens, R., Carone, L., Christie, D., Deitrick, R., Kitzmann, D., Mayne, N., Roman, M., Thorsbro, B.: 3D Radiative Transfer for Exoplanet Atmospheres. gCMCRT: A GPU-accelerated MCRT Code. ApJ 929(2), 180 (2022) arXiv:2110.15640 [astro-ph.EP]. https://doi.org/10. 3847/1538-4357/ac61d6
- [18] Underwood, D.S., Tennyson, J., Yurchenko, S.N., Huang, X., Schwenke, D.W., Lee, T.J., Clausen, S., Fateev, A.: ExoMol molecular line lists XIV. The rotation-vibration spectrum of hot SO₂. MNRAS 459(4), 3890–3899 (2016) arXiv:1603.04065 [astro-ph.EP]. https://doi.org/10. 1093/mnras/stw849
- [19] Lodders, K.: Solar Elemental Abundances. Oxford University Press (2020). https://doi.org/10.1093/acrefore/9780190647926.013.145. https://doi.org/10.1093/acrefore/9780190647926.013.145
- [20] Nikolov, N., Sing, D.K., Gibson, N.P., Fortney, J.J., Evans, T.M., Barstow, J.K., Kataria, T., Wilson, P.A.: VLT FORS2 Comparative Transmission Spectroscopy: Detection of Na in the Atmosphere of WASP-39b from the Ground. ApJ 832(2), 191 (2016) arXiv:1610.01186 [astro-ph.EP]. https://doi.org/10.3847/0004-637X/832/2/191
- [21] Wakeford, H.R., Sing, D.K., Deming, D., Lewis, N.K., Goyal, J., Wilson, T.J., Barstow, J., Kataria, T., Drummond, B., Evans, T.M., Carter, A.L., Nikolov, N., Knutson, H.A., Ballester, G.E., Mandell, A.M.: The Complete Transmission Spectrum of WASP-39b with a Precise Water Constraint. AJ 155(1), 29 (2018) arXiv:1711.10529 [astro-ph.EP]. https: //doi.org/10.3847/1538-3881/aa9e4e
- [22] Polman, J., Waters, L.B.F.M., Min, M., Miguel, Y., Khorshid, N.: H2S and SO2 detectability in Hot Jupiters: Sulfur species as indicator of metallicity and C/O ratio. arXiv e-prints, 2208–00469 (2022) arXiv:2208.00469 [astro-ph.EP]
- [23] Lodders, K., Fegley, B.: Atmospheric Chemistry in Giant Planets, Brown

Dwarfs, and Low-Mass Dwarf Stars. I. Carbon, Nitrogen, and Oxygen. Icarus **155**(2), 393–424 (2002). https://doi.org/10.1006/icar.2001.6740

- [24] Madhusudhan, N., Seager, S.: High Metallicity and Non-equilibrium Chemistry in the Dayside Atmosphere of hot-Neptune GJ 436b. ApJ 729(1), 41 (2011) arXiv:1004.5121 [astro-ph.SR]. https://doi.org/10. 1088/0004-637X/729/1/41
- [25] Moses, J.I., Line, M.R., Visscher, C., Richardson, M.R., Nettelmann, N., Fortney, J.J., Barman, T.S., Stevenson, K.B., Madhusudhan, N.: COMPOSITIONAL DIVERSITY IN THE ATMOSPHERES OF HOT NEPTUNES, WITH APPLICATION TO GJ 436b. The Astrophysical Journal 777(1), 34 (2013). https://doi.org/10.1088/0004-637x/777/1/ 34
- [26] Charbonneau, D., Brown, T.M., Noyes, R.W., Gilliland, R.L.: Detection of an Extrasolar Planet Atmosphere. ApJ 568(1), 377–384 (2002) arXiv:astro-ph/0111544 [astro-ph]. https://doi.org/10.1086/338770
- [27] Liang, M.-C., Parkinson, C.D., Lee, A.Y.-T., Yung, Y.L., Seager, S.: Source of atomic hydrogen in the atmosphere of HD 209458b. The Astrophysical Journal 596(2), 247–250 (2003). https://doi.org/10.1086/ 379314
- [28] Moses, J.I., Visscher, C., Fortney, J.J., Showman, A.P., Lewis, N.K., Griffith, C.A., Klippenstein, S.J., Shabram, M., Friedson, A.J., Marley, M.S., Freedman, R.S.: Disequilibrium carbon, oxygen, and nitrogen chemistry in the atmospheres of HD189733b and HD209458b. Astrophys. J. **737**(1) (2011). https://doi.org/10.1088/0004-637X/737/1/15
- [29] Venot, O., Hébrard, E., Agúndez, M., Dobrijevic, M., Selsis, F., Hersant, F., Iro, N., Bounaceur, R.: A chemical model for the atmosphere of hot Jupiters. A& A 546, 43 (2012) arXiv:arXiv:1208.0560v1. https://doi. org/10.1051/0004-6361/201219310
- [30] Miller-Ricci Kempton, E., Zahnle, K., Fortney, J.J.: The Atmospheric Chemistry of GJ 1214b: Photochemistry and Clouds. ApJ 745(1), 3 (2012) arXiv:1104.5477 [astro-ph.EP]. https://doi.org/10. 1088/0004-637X/745/1/3
- [31] Hu, R., Seager, S., Bains, W.: Photochemistry in terrestrial exoplanet atmospheres. II. H2S and SO2 photochemistry in anoxic atmospheres. Astrophys. J. 769(1) (2013) arXiv:1302.6603. https://doi.org/10.1088/ 0004-637X/769/1/6
- [32] Miguel, Y., Kaltenegger, L.: EXPLORING ATMOSPHERES OF HOT

MINI-NEPTUNES AND EXTRASOLAR GIANT PLANETS ORBIT-ING DIFFERENT STARS WITH APPLICATION TO HD 97658b, WASP-12b, CoRoT-2b, XO-1b, AND HD 189733b. The Astrophysical Journal **780**(2), 166 (2014). https://doi.org/10.1088/0004-637x/780/2/ 166

- [33] Lavvas, P., Koskinen, T.: Aerosol properties of the atmospheres of extrasolar giant planets. The Astrophysical Journal 847(1), 32 (2017). https://doi.org/10.3847/1538-4357/aa88ce
- [34] Yu, X., Moses, J.I., Fortney, J.J., Zhang, X.: How to Identify Exoplanet Surfaces Using Atmospheric Trace Species in Hydrogen-dominated Atmospheres. ApJ 914(1), 38 (2021) arXiv:2104.09843 [astro-ph.EP]. https://doi.org/10.3847/1538-4357/abfdc7
- [35] Venot, O., Bénilan, Y., Fray, N., Gazeau, M.-C., Lefèvre, F., Es-sebbar, E., Hébrard, E., Schwell, M., Bahrini, C., Montmessin, F., Lefèvre, M., Waldmann, I.P.: VUV-absorption cross section of carbon dioxide from 150 to 800 K and applications to warm exoplanetary atmospheres. A&A 609, 34 (2018) arXiv:1709.08415 [astro-ph.EP]. https://doi.org/10.1051/ 0004-6361/201731295
- [36] Fortney, J., Robinson, T.D., Domagal-Goldman, S., Genio, A.D.D., Gordon, I.E., Gharib-Nezhad, E., Lewis, N., Sousa-Silva, C., Airapetian, V., Drouin, B., Hargreaves, R.J., Huang, X., Karman, T., Ramirez, R.M., Rieker, G.B., Tennyson, J., Wordsworth, R., Yurchenko, S.N., Johnson, A.V., Lee, T.J., Marley, M.S., Dong, C., Kane, S., López-Morales, M., Fauchez, T., Lee, T., Sung, K., Haghighipour, N., Horst, S., Gao, P., Kao, D.-y., Dressing, C., Lupu, R., Savin, D.W., Fleury, B., Venot, O., Ascenzi, D., Milam, S., Linnartz, H., Gudipati, M., Gronoff, G., Salama, F., Gavilan, L., Bouwman, J., Turbet, M., Benilan, Y., Henderson, B., Batalha, N., Jensen-Clem, R., Lyons, T., Freedman, R., Schwieterman, E., Goyal, J., Mancini, L., Irwin, P., Desert, J.-M., Molaverdikhani, K., Gizis, J., Taylor, J., Lothringer, J., Pierrehumbert, R., Zellem, R., Batalha, N., Rugheimer, S., Lustig-Yaeger, J., Hu, R., Kempton, E., Arney, G., Line, M., Alam, M., Moses, J., Iro, N., Kreidberg, L., Blecic, J., Louden, T., Mollière, P., Stevenson, K., Swain, M., Bott, K., Madhusudhan, N., Krissansen-Totton, J., Deming, D., Kitiashvili, I., Shkolnik, E., Rustamkulov, Z., Rogers, L., Close, L.: The Need for Laboratory Measurements and Ab Initio Studies to Aid Understanding of Exoplanetary Atmospheres. Astro2020: Decadal Survey on Astronomy and Astrophysics **2020**, 146 (2019) arXiv:1905.07064 [astro-ph.EP]
- [37] Tsai, S.-M., Innes, H., Lichtenberg, T., Taylor, J., Malik, M., Chubb, K., Pierrehumbert, R.: Inferring shallow surfaces on sub-neptune exoplanets with JWST. The Astrophysical Journal Letters 922(2), 27 (2021). https:

//doi.org/10.3847/2041-8213/ac399a

- [38] Baeyens, R., Konings, T., Venot, O., Carone, L., Decin, L.: Grid of pseudo-2D chemistry models for tidally locked exoplanets - II. The role of photochemistry. MNRAS 512(4), 4877–4892 (2022) arXiv:2203.11233 [astro-ph.EP]. https://doi.org/10.1093/mnras/stac809
- [39] Atreya, S.K., Hofstadter, M.H., In, J.H., Mousis, O., Reh, K., Wong, M.H.: Deep Atmosphere Composition, Structure, Origin, and Exploration, with Particular Focus on Critical in situ Science at the Icy Giants. SSRv 216(1), 18 (2020) arXiv:2006.13869 [astro-ph.EP]. https: //doi.org/10.1007/s11214-020-0640-8
- [40] Semenov, D., Favre, C., Fedele, D., Guilloteau, S., Teague, R., Henning, T., Dutrey, A., Chapillon, E., Hersant, F., Piétu, V.: Chemistry in disks. XI. Sulfur-bearing species as tracers of protoplanetary disk physics and chemistry: the DM Tau case. A&A 617, 28 (2018) arXiv:1806.07707 [astro-ph.GA]. https://doi.org/10.1051/0004-6361/201832980
- [41] Kama, M., Shorttle, O., Jermyn, A.S., Folsom, C.P., Furuya, K., Bergin, E.A., Walsh, C., Keller, L.: Abundant Refractory Sulfur in Protoplanetary Disks. ApJ 885(2), 114 (2019) arXiv:1908.05169 [astro-ph.EP]. https://doi.org/10.3847/1538-4357/ab45f8
- [42] Ebel, D.S., Stewart, S.T.: In: Solomon, S.C., Nittler, L.R., Anderson, B.J.E. (eds.) The Elusive Origin of Mercury. Cambridge Planetary Science, pp. 497–515. Cambridge University Press, ??? (2018). https://doi. org/10.1017/9781316650684.019
- [43] Öberg, K.I., Wordsworth, R.: Jupiter's Composition Suggests its Core Assembled Exterior to the N₂ Snowline. AJ 158(5), 194 (2019) arXiv:1909.11246 [astro-ph.EP]. https://doi.org/10.3847/1538-3881/ ab46a8
- [44] Pacetti, E., Turrini, D., Schisano, E., Molinari, S., Fonte, S., Politi, R., Hennebelle, P., Klessen, R., Testi, L., Lebreuilly, U.: Chemical Diversity in Protoplanetary Disks and Its Impact on the Formation History of Giant Planets. ApJ 937(1), 36 (2022) arXiv:2206.14685 [astro-ph.EP]. https://doi.org/10.3847/1538-4357/ac8b11
- [45] Turrini, D., Schisano, E., Fonte, S., Molinari, S., Politi, R., Fedele, D., Panić, O., Kama, M., Changeat, Q., Tinetti, G.: Tracing the Formation History of Giant Planets in Protoplanetary Disks with Carbon, Oxygen, Nitrogen, and Sulfur. ApJ **909**(1), 40 (2021) arXiv:2012.14315 [astroph.EP]. https://doi.org/10.3847/1538-4357/abd6e5
- [46] Öberg, K.I., Murray-Clay, R., Bergin, E.A.: The Effects of Snowlines on

C/O in Planetary Atmospheres. ApJL **743**(1), 16 (2011) arXiv:1110.5567 [astro-ph.GA]. https://doi.org/10.1088/2041-8205/743/1/L16

- [47] Tsai, S.-M., Lyons, J.R., Grosheintz, L., Rimmer, P.B., Kitzmann, D., Heng, K.: VULCAN: an Open-Source, Validated Chemical Kinetics Python Code for Exoplanetary Atmospheres. Astrophys. J. Suppl. Ser. 228(2), 1–26 (2017) arXiv:1607.00409. https://doi.org/10.3847/ 1538-4365/228/2/20
- [48] Thorngren, D., Gao, P., Fortney, J.J.: The Intrinsic Temperature and Radiative-Convective Boundary Depth in the Atmospheres of Hot Jupiters. ApJL 884(1), 6 (2019) arXiv:1907.07777 [astro-ph.EP]. https: //doi.org/10.3847/2041-8213/ab43d0
- [49] Wardenier, J.P., Parmentier, V., Lee, E.K.H.: All along the line of sight: a closer look at opening angles and absorption regions in the atmospheres of transiting exoplanets. MNRAS 510(1), 620–629 (2022) arXiv:2111.11830 [astro-ph.EP]. https://doi.org/10.1093/mnras/ stab3432
- [50] Moses, J.I., Tremblin, P., Venot, O., Miguel, Y.: Chemical variation with altitude and longitude on exo-Neptunes: Predictions for Ariel phase-curve observations. Experimental Astronomy (2021) [astroph.EP]. https://doi.org/10.1007/s10686-021-09749-1
- [51] Mancini, L., Esposito, M., Covino, E., Southworth, J., Biazzo, K., Bruni, I., Ciceri, S., Evans, D., Lanza, A.F., Poretti, E., Sarkis, P., Smith, A.M.S., Brogi, M., Affer, L., Benatti, S., Bignamini, A., Boccato, C., Bonomo, A.S., Borsa, F., Carleo, I., Claudi, R., Cosentino, R., Damasso, M., Desidera, S., Giacobbe, P., González-Álvarez, E., Gratton, R., Harutyunyan, A., Leto, G., Maggio, A., Malavolta, L., Maldonado, J., Martinez-Fiorenzano, A., Masiero, S., Micela, G., Molinari, E., Nascimbeni, V., Pagano, I., Pedani, M., Piotto, G., Rainer, M., Scandariato, G., Smareglia, R., Sozzetti, A., Andreuzzi, G., Henning, T.: The GAPS programme with HARPS-N at TNG. XVI. Measurement of the Rossiter-McLaughlin effect of transiting planetary systems HAT-P-3, HAT-P-12, HAT-P-22, WASP-39, and WASP-60. A&A 613, 41 (2018) arXiv:1802.03859 [astro-ph.EP]. https://doi.org/10.1051/ 0004-6361/201732234
- [52] Boro Saikia, S., Marvin, C.J., Jeffers, S.V., Reiners, A., Cameron, R., Marsden, S.C., Petit, P., Warnecke, J., Yadav, A.P.: Chromospheric activity catalogue of 4454 cool stars. Questioning the active branch of stellar activity cycles. A&A 616, 108 (2018) arXiv:1803.11123 [astro-ph.SR]. https://doi.org/10.1051/0004-6361/201629518
- [53] Casagrande, L., Schönrich, R., Asplund, M., Cassisi, S., Ramírez,

I., Meléndez, J., Bensby, T., Feltzing, S.: New constraints on the chemical evolution of the solar neighbourhood and Galactic disc(s). Improved astrophysical parameters for the Geneva-Copenhagen Survey. A&A 530, 138 (2011) arXiv:1103.4651 [astro-ph.GA]. https://doi.org/10.1051/0004-6361/201016276

- [54] Ayres, T.R.: StarCAT: A Catalog of Space Telescope Imaging Spectrograph Ultraviolet Echelle Spectra of Stars. ApJS 187(1), 149–171 (2010). https://doi.org/10.1088/0067-0049/187/1/149
- [55] Mamajek, E.E., Hillenbrand, L.A.: Improved Age Estimation for Solar-Type Dwarfs Using Activity-Rotation Diagnostics. ApJ 687(2), 1264– 1293 (2008) arXiv:0807.1686 [astro-ph]. https://doi.org/10.1086/591785
- [56] Fossati, L., Koskinen, T., France, K., Cubillos, P.E., Haswell, C.A., Lanza, A.F., Pillitteri, I.: Suppressed Far-UV Stellar Activity and Low Planetary Mass Loss in the WASP-18 System. AJ 155(3), 113 (2018) arXiv:1802.00999 [astro-ph.EP]. https://doi.org/10.3847/ 1538-3881/aaa891
- [57] Schlegel, D.J., Finkbeiner, D.P., Davis, M.: Maps of Dust Infrared Emission for Use in Estimation of Reddening and Cosmic Microwave Background Radiation Foregrounds. ApJ 500(2), 525–553 (1998) arXiv:astroph/9710327 [astro-ph]. https://doi.org/10.1086/305772
- [58] Cardelli, J.A., Clayton, G.C., Mathis, J.S.: The Relationship between Infrared, Optical, and Ultraviolet Extinction. ApJ 345, 245 (1989). https://doi.org/10.1086/167900
- [59] Woods, T.N., Chamberlin, P.C., Harder, J.W., Hock, R.A., Snow, M., Eparvier, F.G., Fontenla, J., McClintock, W.E., Richard, E.C.: Solar Irradiance Reference Spectra (SIRS) for the 2008 Whole Heliosphere Interval (WHI). Geophys. Res. Lett. 36(1), 01101 (2009). https://doi. org/10.1029/2008GL036373
- [60] Shkolnik, E.L.: An Ultraviolet Investigation of Activity on Exoplanet Host Stars. ApJ 766(1), 9 (2013) arXiv:1301.6192 [astro-ph.SR]. https: //doi.org/10.1088/0004-637X/766/1/9
- [61] Polyansky, O.L., Kyuberis, A.A., Zobov, N.F., Tennyson, J., Yurchenko, S.N., Lodi, L.: ExoMol molecular line lists XXX: a complete high-accuracy line list for water. MNRAS 480(2), 2597–2608 (2018) arXiv:1807.04529 [astro-ph.EP]. https://doi.org/10.1093/mnras/ sty1877
- [62] Hargreaves, R., Gordon, I., Kochanov, R., Rothman, L.: HITEMP:

Extensive molecular line lists for high-temperature exoplanet atmospheres. In: EPSC-DPS Joint Meeting 2019, vol. 2019, pp. 2019–919 (2019)

- [63] Li, G., Gordon, I.E., Rothman, L.S., Tan, Y., Hu, S.-M., Kassi, S., Campargue, A., Medvedev, E.S.: Rovibrational Line Lists for Nine Isotopologues of the CO Molecule in the X ¹Σ⁺ Ground Electronic State. The Astrophysical Journal Supplement Series **216**, 15 (2015). https: //doi.org/10.1088/0067-0049/216/1/15
- [64] Yurchenko, S.N., Mellor, T.M., Freedman, R.S., Tennyson, J.: ExoMol line lists - XXXIX. Ro-vibrational molecular line list for CO₂. MNRAS 496(4), 5282–5291 (2020) arXiv:2007.02122 [astro-ph.EP]. https://doi. org/10.1093/mnras/staa1874
- [65] Hargreaves, R.J., Gordon, I.E., Rey, M., Nikitin, A.V., Tyuterev, V.G., Kochanov, R.V., Rothman, L.S.: An Accurate, Extensive, and Practical Line List of Methane for the HITEMP Database. ApJS 247(2), 55 (2020) arXiv:2001.05037 [astro-ph.EP]. https://doi.org/10. 3847/1538-4365/ab7a1a
- [66] Adam, A.Y., Yachmenev, A., Yurchenko, S.N., Jensen, P.: Variationally Computed IR Line List for the Methyl Radical CH3. Journal of Physical Chemistry A 123(22), 4755–4763 (2019) arXiv:1905.05504 [physics.chem-ph]. https://doi.org/10.1021/acs.jpca.9b02919
- [67] Barber, R.J., Strange, J.K., Hill, C., Polyansky, O.L., Mellau, G.C., Yurchenko, S.N., Tennyson, J.: ExoMol line lists - III. An improved hot rotation-vibration line list for HCN and HNC. MNRAS 437(2), 1828– 1835 (2014) arXiv:1311.1328 [astro-ph.SR]. https://doi.org/10.1093/ mnras/stt2011
- [68] Chubb, K.L., Tennyson, J., Yurchenko, S.N.: ExoMol molecular line lists - XXXVII. Spectra of acetylene. MNRAS 493(2), 1531–1545 (2020) arXiv:2001.04550 [astro-ph.SR]. https://doi.org/10.1093/mnras/ staa229
- [69] Mant, B.P., Yachmenev, A., Tennyson, J., Yurchenko, S.N.: ExoMol molecular line lists - XXVII. Spectra of C₂H₄. MNRAS **478**(3), 3220– 3232 (2018) arXiv:1806.03469 [astro-ph.EP]. https://doi.org/10.1093/ mnras/sty1239
- [70] Gordon, I.E., Rothman, L.S., Hargreaves, R.J., Hashemi, R., Karlovets, E.V., Skinner, F.M., Conway, E.K., Hill, C., Kochanov, R.V., Tan, Y., Wcisło, P., Finenko, A.A., Nelson, K., Bernath, P.F., Birk, M., Boudon, V., Campargue, A., Chance, K.V., Coustenis, A., Drouin, B.J., Flaud, J.-M., Gamache, R.R., Hodges, J.T., Jacquemart, D., Mlawer, E.J.,

Nikitin, A.V., Perevalov, V.I., Rotger, M., Tennyson, J., Toon, G.C., Tran, H., Tyuterev, V.G., Adkins, E.M., Baker, A., Barbe, A., Canè, E., Császár, A.G., Dudaryonok, A., Egorov, O., Fleisher, A.J., Fleurbaey, H., Foltynowicz, A., Furtenbacher, T., Harrison, J.J., Hartmann, J.-M., Horneman, V.-M., Huang, X., Karman, T., Karns, J., Kassi, S., Kleiner, I., Kofman, V., Kwabia-Tchana, F., Lavrentieva, N.N., Lee, T.J., Long, D.A., Lukashevskaya, A.A., Lyulin, O.M., Makhnev, V.Y., Matt, W., Massie, S.T., Melosso, M., Mikhailenko, S.N., Mondelain, D., Müller, H.S.P., Naumenko, O.V., Perrin, A., Polyansky, O.L., Raddaoui, E., Raston, P.L., Reed, Z.D., Rey, M., Richard, C., Tóbiás, R., Sadiek, I., Schwenke, D.W., Starikova, E., Sung, K., Tamassia, F., Tashkun, S.A., Vander Auwera, J., Vasilenko, I.A., Vigasin, A.A., Villanueva, G.L., Vispoel, B., Wagner, G., Yachmenev, A., Yurchenko, S.N.: The HITRAN2020 molecular spectroscopic database. JQSRT 277, 107949 (2022). https://doi.org/10.1016/j.jqsrt.2021.107949

- [71] Yurchenko, S.N., Szabó, I., Pyatenko, E., Tennyson, J.: ExoMol line lists XXXI: spectroscopy of lowest eights electronic states of C₂. MNRAS 480(3), 3397–3411 (2018) arXiv:1812.07116 [astro-ph.SR]. https://doi. org/10.1093/mnras/sty2050
- [72] Syme, A.-M., McKemmish, L.K.: Full spectroscopic model and trihybrid experimental-perturbative-variational line list for CN. MNRAS 505(3), 4383–4395 (2021) arXiv:2105.13917 [physics.chem-ph]. https://doi.org/ 10.1093/mnras/stab1551
- [73] Masseron, T., Plez, B., Van Eck, S., Colin, R., Daoutidis, I., Godefroid, M., Coheur, P.-F., Bernath, P., Jorissen, A., Christlieb, N.: CH in stellar atmospheres: an extensive linelist. A&A 571, 47 (2014) arXiv:1410.4005 [astro-ph.SR]. https://doi.org/10.1051/0004-6361/201423956
- [74] Gorman, M.N., Yurchenko, S.N., Tennyson, J.: ExoMol molecular line lists XXXVI: X ²Π - X ²Π and A ²Σ⁺ - X ²Π transitions of SH. MNRAS 490(2), 1652–1665 (2019) arXiv:1909.02646 [astro-ph.EP]. https://doi. org/10.1093/mnras/stz2517
- [75] Brady, R.P., Yurchenko, S.N., Kim, G.-S., Somogyi, W., Tennyson, J.: An ab initio study of the rovibronic spectrum of sulphur monoxide (SO): diabatic vs. adiabatic representation. Physical Chemistry Chemical Physics (Incorporating Faraday Transactions) 24(39), 24076– 24088 (2022) arXiv:2210.02800 [physics.chem-ph]. https://doi.org/10. 1039/D2CP03051A
- [76] Azzam, A.A.A., Tennyson, J., Yurchenko, S.N., Naumenko, O.V.: Exo-Mol molecular line lists - XVI. The rotation-vibration spectrum of hot H₂S. MNRAS 460(4), 4063–4074 (2016) arXiv:1607.00499 [astro-ph.EP].

https://doi.org/10.1093/mnras/stw1133

- [77] Hargreaves, R.J., Gordon, I.E., Rothman, L.S., Tashkun, S.A., Perevalov, V.I., Lukashevskaya, A.A., Yurchenko, S.N., Tennyson, J., Müller, H.S.P.: Spectroscopic line parameters of NO, NO₂, and N₂O for the HITEMP database. JQSRT **232**, 35–53 (2019) arXiv:1904.02636 [astro-ph.EP]. https://doi.org/10.1016/j.jqsrt.2019.04.040
- [78] Kurucz, R., Bell, B.: Atomic Line Data. Atomic Line Data (R.L. Kurucz and B. Bell) Kurucz CD-ROM No. 23. Cambridge 23 (1995)
- [79] Moses, J.I.: Sl9 impact chemistry: Long-term photochemical evolution. International Astronomical Union Colloquium 156, 243–268 (1996). https://doi.org/10.1017/S0252921100115532
- [80] Du, S., Francisco, J.S., Shepler, B.C., Peterson, K.A.: Determination of the rate constant for sulfur recombination by quasiclassical trajectory calculations. JChPh 128(20), 204306–204306 (2008). https://doi.org/10. 1063/1.2919569
- [81] Tsai, S.-M., Kitzmann, D., Lyons, J.R., Mendonça, J., Grimm, S.L., Heng, K.: Towards Consistent Modeling of Atmospheric Chemistry and Dynamics in Exoplanets: Validation and Generalization of Chemical Relaxation Method. ApJ 862(1), 31 (2018) arXiv:1711.08492. https: //doi.org/10.3847/1538-4357/aac834
- [82] Allen, M., Yung, Y.L., Waters, J.W.: Vertical transport and photochemistry in the terrestrial mesosphere and lower thermosphere (50-120 km). J. Geophys. Res. 86, 3617–3627 (1981). https://doi.org/10.1029/ JA086iA05p03617
- [83] Yung, Y.L., Allen, M., Pinto, J.P.: Photochemistry of the atmosphere of Titan: Comparison between model and observations. Astrophys. J. Suppl. Ser. 55, 465–506 (1984). https://doi.org/10.1086/190963
- [84] Visscher, C., Moses, J.I.: Quenching of carbon monoxide and methane in the atmospheres of cool brown dwarfs and hot Jupiters. Astrophys. J. 738, 72 (2011). https://doi.org/10.1088/0004-637X/738/1/72
- [85] Moses, J.I., Line, M.R., Visscher, C., Richardson, M.R., Nettelmann, N., Fortney, J.J., Barman, T.S., Stevenson, K.B., Madhusudhan, N.: Compositional diversity in the atmospheres of hot Neptunes, with application to GJ 436b. Astrophys. J. 777, 34 (2013). https://doi.org/10. 1088/0004-637X/777/1/34
- [86] Frisch, M.J., Trucks, G.W., Schlegel, H.B., Scuseria, G.E., Robb, M.A., Cheeseman, J.R., Scalmani, G., Barone, V., Mennucci, B., Peterson,

G.A., Nakatsuji, H., Caricato, M., Li, X., Hratchian, H.P., Izmaylov, A.F., et, a.: Gaussian 09 Revision E.01. Gaussian Inc. Wallingford CT 2009 (2009)

- [87] Allen, J.W., Goldsmith, C.F., Green, W.H., West, R.H.: Automatic estimation of pressure-dependent rate coefficients. Phys. Chem. Chem. Phys. 14, 1131–1155 (2012). https://doi.org/10.1039/C1CP22765C
- [88] Gao, C.W., Allen, J.W., Green, W.H., West, R.H.: Reaction Mechanism Generator: Automatic construction of chemical kinetic mechanisms. Comput. Phys. Commun. 203, 212–225 (2016). https://doi.org/10.1016/ j.cpc.2016.02.013
- [89] Liu, M., Grinberg, A.D., Johnson, M.S., Goldman, M.J., Jocher, A., Payne, M.A., Grambow, C.A., Han, K., Yee, N.W., Mazeau, E.J., Blondal, K., West, R.H., Goldsmith, F.C., Green, W.H.: Reaction Mechanism Generator v3.0: Advances in Automatic Mechanism Generation. J. Chem. Inf. Model 61(6), 2686–2696 (2021). https://doi.org/10.1021/ acs.jcim.0c01480
- [90] Yung, Y.L., Demore, W.B.: Photochemistry of the stratosphere of Venus: Implications for atmospheric evolution. Icarus 51, 199–247 (1982). https: //doi.org/10.1016/0019-1035(82)90080-X
- [91] Mills, F.P.: I. Observations and Photochemical Modeling of the Venus Middle Atmosphere. II. Thermal Infrared Spectroscopy of Europa and Callisto. California Institute of Technology, ??? (1998)
- [92] Mills, F.P., Allen, M.: A review of selected issues concerning the chemistry in Venus' middle atmosphere. Planet. Space Sci. 55, 1729–1740 (2007). https://doi.org/10.1016/j.pss.2007.01.012
- [93] Krasnopolsky, V.A.: Chemical kinetic model for the lower atmosphere of Venus. Icarus 191, 25–37 (2007). https://doi.org/10.1016/j.icarus.2007. 04.028
- [94] Zhang, X., Liang, M.-C., Montmessin, F., Bertaux, J.-L., Parkinson, C., Yung, Y.L.: Photolysis of sulphuric acid as the source of sulphur oxides in the mesosphere of venus. Nature geoscience 3(12), 834–837 (2010)
- [95] Zhang, X., Liang, M.C., Mills, F.P., Belyaev, D.A., Yung, Y.L.: Sulfur chemistry in the middle atmosphere of Venus. Icarus 217(2), 714–739 (2012). https://doi.org/10.1016/j.icarus.2011.06.016
- Bierson, C.J., Zhang, X.: Chemical Cycling in the Venusian Atmosphere: A Full Photochemical Model From the Surface to 110 km. J. Geophys. Res. 125, 06159 (2020). https://doi.org/10.1029/2019JE006159

- [97] Vidal, T.H.G., Loison, J.-C., Jaziri, A.Y., Ruaud, M., Gratier, P., Wakelam, V.: On the reservoir of sulphur in dark clouds: chemistry and elemental abundance reconciled. Monthly Notices of the Royal Astronomical Society 469, 435–447 (2017). https://doi.org/10.1093/mnras/ stx828
- [98] Moses, J.I., Zolotov, M.Y., Fegley, B. Jr.: Alkali and chlorine photochemistry in a volcanically driven atmosphere on Io. Icarus 156, 107–135 (2002). https://doi.org/10.1006/icar.2001.6759
- [99] Moses, J.I., Zolotov, M.Y., Fegley, B. Jr.: Photochemistry of a volcanically driven atmosphere on Io: Sulfur and oxygen species from a Pele-type eruption. Icarus 156, 76–106 (2002). https://doi.org/10.1006/icar.2001. 6758
- [100] Moses, J.I., Allen, M., Gladstone, G.R.: Nitrogen and oxygen photochemistry following SL9. Geophys. Res. Lett. 22, 1601–1604 (1995). https://doi.org/10.1029/95GL01199
- [101] Moses, J.I., Allen, M., Gladstone, G.R.: Post-SL9 sulfur photochemistry on Jupiter. Geophys. Res. Lett. 22, 1597–1600 (1995). https://doi.org/ 10.1029/95GL01200
- [102] Sendt, K., Jazbec, M., Haynes, B.S.: Chemical kinetic modeling of the H/S system: H₂S thermolysis and H₂ sulfidation. Proceedings of the Combustion Institute 29, 2439–2446 (2002). https://doi.org/10.1016/ S1540-7489(02)80297-8
- [103] Zhou, C., Sendt, K., Haynes, B.S.: Experimental and kinetic modelling study of H₂S oxidation. Proceedings of the Combustion Institute 34, 625–632 (2013). https://doi.org/10.1016/j.proci.2012.05.083
- [104] Zeng, Z., Altarawneh, M., Oluwoye, I., Glarborg, P., Dlugogorski, B.Z.: Inhibition and Promotion of Pyrolysis by Hydrogen Sulfide (H₂S) and Sulfanyl Radical (SH). J. Phys. Chem. A **120**, 8941–8948 (2016). https: //doi.org/10.1021/acs.jpca.6b09357
- [105] Alzueta, M.U., Pernía, R., Abián, M., Millera, A., Bilbao, R.: CH₃SH conversion in a tubular flow reactor. Experiments and kinetic modelling. Combustion and Flame **203**, 23–30 (2019). https://doi.org/10.1016/j. combustflame.2019.01.017
- [106] Sander, S.P., Friedl, R.R., Abbatt, J.P.D., Barker, J.R., Burkholder, J.B., Golden, D.M., Kolb, C.E., J., K.M., Moortgat, G.K., Wine, P.H., Huie, R.E., Orkin, V.L.: Chemical kinetics and photochemical data for use in atmospheric studies. JPL Publication 10-6 (2011)

- [107] Burkholder, J.B., Sander, S.P., D., A.J.P., Barker, J.R., Cappa, C., Crounse, J.D., Dibble, T.S., E., H.R., Kolb, C.E., Kurylo, M.J., Orkin, V.L., Percival, C.J., Wilmouth, D.M., Wine, P.H.: Chemical Kinetics and Photochemical Data for Use in Atmospheric Studies, Evaluation Number 19. JPL Publication 19-5 (2020)
- [108] Jourdain, J.L., Le Bras, G., Combourieu, J.: Kinetic study of some elementary reactions of sulfur compounds including reactions of S and SO with OH radicals. Int. J. Chem. Kinetics 11, 569–577 (1979). https: //doi.org/10.1002/kin.550110603
- [109] Shiina, H., Miyoshi, A., Matsui, H.: Investigation on the Insertion Channel in the $S(^{3}P) + H_{2}$ Reaction. J. Phys. Chem. A **102**, 556–3559 (1998). https://doi.org/10.1021/jp980650d
- [110] Peng, J., Hu, X., Marshall, P.: Experimental and ab Initio Investigations of the Kinetics of the Reaction of H Atoms with H₂S. J. Phys. Chem. A 103, 5307–5311 (1999). https://doi.org/10.1021/jp9842421
- [111] Du, S., Francisco, J.S., Shepler, B.C., Peterson, K.A.: Determination of the rate constant for sulfur recombination by quasiclassical trajectory calculations. J. Chem. Phys. **128**, 204306 (2008). https://doi.org/10. 1063/1.2919569
- [112] Woon, D.E., Maffucci, D.M., Herbst, E.: Theoretical kinetic studies of Venus chemistry. Formation and destruction of SCl, SCl₂, and HSCl. Icarus **354**, 114051 (2021). https://doi.org/10.1016/j.icarus.2020. 114051
- [113] Rimmer, P.B., Helling, C.: A Chemical Kinetics Network for Lightning and Life in Planetary Atmospheres. ApJS 224(1), 9 (2016) arXiv:1510.07052 [astro-ph.EP]. https://doi.org/10.3847/0067-0049/ 224/1/9
- [114] Rimmer, P.B., Rugheimer, S.: Hydrogen cyanide in nitrogenrich atmospheres of rocky exoplanets. Icarus **329**, 124–131 (2019) arXiv:1902.08022 [astro-ph.EP]. https://doi.org/10.1016/j.icarus.2019. 02.020
- [115] Rimmer, P.B., Jordan, S., Constantinou, T., Woitke, P., Shorttle, O., Hobbs, R., Paschodimas, A.: Hydroxide Salts in the Clouds of Venus: Their Effect on the Sulfur Cycle and Cloud Droplet pH. PSJ 2(4), 133 (2021) arXiv:2101.08582 [astro-ph.EP]. https://doi.org/10.3847/PSJ/ ac0156
- [116] Krasnopolsky, V.A.: Chemical kinetic model for the lower atmosphere of Venus. Icarus 191(1), 25–37 (2007). https://doi.org/10.1016/j.icarus.

2007.04.028

- [117] Drummond, B., Tremblin, P., Baraffe, I., Amundsen, D.S., Mayne, N.J., Venot, O., Goyal, J.: The effects of consistent chemical kinetics calculations on the pressure-temperature profiles and emission spectra of hot Jupiters. A&A 594, 69 (2016) arXiv:1607.04062 [astro-ph.EP]. https://doi.org/10.1051/0004-6361/201628799
- [118] Malik, M., Kitzmann, D., Mendonça, J.M., Grimm, S.L., Marleau, G.-D., Linder, E.F., Tsai, S.-M., Heng, K.: Self-luminous and irradiated exoplanetary atmospheres explored withHELIOS. The Astronomical Journal 157(5), 170 (2019). https://doi.org/10.3847/1538-3881/ab1084
- [119] Parmentier, V., Fortney, J.J., Showman, A.P., Morley, C., Marley, M.S.: TRANSITIONS IN THE CLOUD COMPOSITION OF HOT JUPITERS. The Astrophysical Journal 828(1), 22 (2016). https://doi. org/10.3847/0004-637x/828/1/22
- [120] Komacek, T.D., Showman, A.P., Parmentier, V.: Vertical Tracer Mixing in Hot Jupiter Atmospheres. ApJ 881(2), 152 (2019) arXiv:1904.09676 [astro-ph.EP]. https://doi.org/10.3847/1538-4357/ab338b
- [121] Heays, A.N., Bosman, A.D., van Dishoeck, E.F.: Photodissociation and photoionisation of atoms and molecules of astrophysical interest. A&A 602, 105 (2017) arXiv:1701.04459 [astro-ph.SR]. https://doi.org/ 10.1051/0004-6361/201628742
- [122] Underwood, D.S., Tennyson, J., Yurchenko, S.N., Huang, X., Schwenke, D.W., Lee, T.J., Clausen, S., Fateev, A.: ExoMol line lists XIV: A line list for hot SO₂. Mon. Not. R. Astron. Soc. **459**, 3890–3899 (2016). https://doi.org/10.1093/mnras/stw849
- [123] Azzam, A.A.A., Yurchenko, S.N., Tennyson, J., Naumenko, O.V.: Exo-Mol line lists XVI: A Hot Line List for H₂S. Mon. Not. R. Astron. Soc. 460, 4063–4074 (2016). https://doi.org/10.1093/mnras/stw1133
- [124] Gorman, M., Yurchenko, S.N., Tennyson, J.: ExoMol Molecular linelists – XXXVI. $X \ ^2\Pi - X \ ^2\Pi$ and $A \ ^2\Sigma^+ - X \ ^2\Pi$ transitions of SH. Mon. Not. R. Astron. Soc. **490**, 1652–1665 (2019). https://doi.org/10.1093/ mnras/stz2517/5565070
- [125] Paulose, G., Barton, E.J., Yurchenko, S.N., Tennyson, J.: ExoMol Molecular linelists – XII. Line lists for eight isotopologues of CS. Mon. Not. R. Astron. Soc. 454, 1931–1939 (2015). https://doi.org/10.1093/ mnras/stv1543
- [126] Brady, R.P., Yurchenko, S.N., Kim, G.-S., Somogyi, W., Tennyson, J.:

An ab initio study of the rovibronic spectrum of sulphur monoxide (SO): diabatic vs. adiabatic representation. Phys. Chem. Chem. Phys. 24, 24076–24088 (2022). https://doi.org/10.1039/D2CP03051A

- [127] Gordon, I.E., Rothman, L.S., et al.: The HITRAN2020 molecular spectroscopic database. JQSRT, 107949 (2021). https://doi.org/10.1016/j. jqsrt.2021.107949
- [128] Stock, J.W., Kitzmann, D., Patzer, A.B.C.: FastChem 2: An improved computer program to determine the gas-phase chemical equilibrium composition for arbitrary element distributions. MNRAS (2022) arXiv:2206.08247 [astro-ph.EP]. https://doi.org/10.1093/mnras/ stac2623

1

Methods

The Temperature-Pressure and Eddy Diffusion Coefficient Profiles Derived from the Exo-FMS GCM

To provide inputs to the 1D photochemical models, a cloud-free WASP-39b General Circulation Model (GCM) was run using the Exo-FMS GCM model [16]. We assume a $10 \times$ solar metallicity atmosphere in thermochemical equilibrium and use two-stream, correlated-k radiative-transfer without optical and UV wavelength absorbers such as TiO, VO and Fe, which are assumed to have rained out from the atmosphere given the atmospheric temperatures of WASP-39b. System parameters were taken from [4]. WASP-39b's radius is inflated significantly and we assume an internal temperature of 358 K, taken from the relationship between irradiated flux and internal temperature found in [48]. Extended Data Fig. 2 shows the latitude-longitude map of the temperature at a pressure level of 10 mbar. The input to the photochemical models are the temperature-pressure profiles at the morning and evening limbs (Extended Data Fig. 3), which we compute by taking the average of the profiles over all latitudes and $\pm 10^{\circ}$ (as estimated from the opening angle calculations from [49]) of the morning and evening terminators (i.e., the region between the grey curves in Extended Data Fig. 2).

Vertical mixing in 1D chemical models is commonly parameterised by eddy diffusion. For exoplanets, the eddy diffusion coefficient (K_{zz}) is in general a useful but loosely constrained parameter. For the 1D photochemical models used in this work, we assume K_{zz} follows an inverse square-root dependence with pressure in the stratosphere [e.g., 50] as

$$K_{\rm zz}({\rm cm}^2 {\rm s}^{-1}) = 5 \times 10^7 \left(\frac{5{\rm bar}}{P}\right)^{0.5}$$
 (2)

and held constant below the 5-bar level in the convective zone. The eddy diffusion profile generally fits the global root-mean-squared vertical wind multiplied by 0.1 scale height as the characteristic length scale from the GCM. The resulting K_{zz} profile is presented in Extended Data Fig. 3.

The stellar spectrum of WASP-39

We require the high-energy spectral energy distribution (SED) of the WASP-39 host star as input to drive our set of photochemical models. However, as an inactive mid G-type star ($T_{\rm eff} = 5485 \pm 50$ K; [51]) at a distance of 215 pc (Gaia DR3), WASP-39 is too faint for high-S/N ultraviolet spectroscopy with HST. In order to approximate the stellar radiation incident on WASP-39b, we created a custom stellar SED that combines direct spectroscopy of WASP-39 in the optical (with HST/STIS G430L and G750L modes; GO 12473, PI – D. Sing) with representative spectra at shorter wavelengths.

Our approach to estimating the ultraviolet stellar SED was based on two factors: 1) in the NUV (2300 - 2950 Å), where the flux is dominated by the photosphere, we chose a proxy with a similar spectral type to WASP-39, and 2) in the XUV and FUV (1 - 2300 Å), where the stellar flux is dominated by chromospheric, transition region, and coronal emission lines, we chose a proxy star with similar chromospheric activity indicators and used spectral type as a secondary consideration. In the NUV, we used HST/STIS E230M spectra of HD 203244, a relatively active (Ca II $\log(R'_{HK}) = -4.4$ [52]), nearby (i.e., unreddened, d = 20.8 pc; Gaia DR2), G5 V star (T_{eff} =5480 K; [53]) from the STARCat archive [54]. While HD 203244 is a suitable proxy at photospheric wavelengths, WASP-39 is a relatively old (~ 7 Gyr) star with low chromospheric activity (log $R'_{HK} = -4.97 \pm 0.06$) and a long rotation period $(P_{rot} = 42.1 \pm 2.6 \text{ days}; [51])$, suggesting significantly lower high-energy flux than HD 203244. Therefore, we elected to use a lower-activity G-type star, the Sun, at wavelengths shorter than 2300 Å. The Sun has high-quality archival data available across the UV and X-rays and similar chromospheric activity to WASP-39⁴. With the components in hand, we first corrected the observed STIS spectra of WASP-39 for interstellar dust extinction of E(B-V) = 0.079 [57] using a standard $R_V = 3.1$ interstellar reddening curve [58], then interpolated all spectra onto a 0.5 Å pixel⁻¹ grid. The NUV spectrum of HD 203244 was scaled to the reddening-corrected WASP-39 observations in the overlap region between 2900 and 3000 Å, and the XUV+FUV spectrum of the quiet Sun [59] was scaled to the blue end of the combined SED. The flux scaling between two spectral components is defined as $((F_{ref} - \alpha \times F_{proxy}) / \sigma_{ref})^2$ in the overlap region, where "proxy" is the spectrum being scaled, "ref" is the spectrum to which we are scaling, and α is the scale factor applied to the proxy spectrum. α is varied until the above quantity is minimized ($\alpha = 2.04 \times 10^{-16}$ and 7.58×10^{-3} for the FUV and NUV component, respectively.). The final combined spectrum was convolved with a 2 Å FWHM Gaussian kernel, and wavelengths longer than 7000 Å were removed to avoid the near-IR fringing in the STIS G750L mode. We show the stellar spectrum at the surface of the star used for our photochemical models in Extended Data Fig. 3.

We compared our estimated SED for WASP-39 against archival *GALEX* observations from [60], who find the NUV (1771–2831 Å) flux density to be 168.89 μ Jy, or an average NUV spectral flux of $F_{\lambda} = 9.8 \times 10^{-16}$ erg cm⁻² s⁻¹ Å⁻¹ at 2271 Å. Correcting this value by the average extinction correction in the *GALEX* NUV bandpass, a factor of 1.79, and comparing it to the average flux of our estimated SED over the same spectral range (1.66 $\times 10^{-15}$ erg cm⁻² s⁻¹ Å⁻¹), we find the agreement between the *GALEX* measurement of WASP-39 and our stellar proxy to be better than 6%.

⁴The average solar Ca II $\log(R'_{HK})$ value is -4.902 \pm 0.063, and ranges from approximately -4.8 to -5.0 from solar maximum to solar minimum [55, 56].

Simulated Transmission Spectra from gCMCRT

To post-process the 1D photochemical model output and produce transmission spectra, we use the 3D Monte Carlo radiative-transfer code gCMCRT [17].

For processing 1D columns, gCMCRT uses 3D spherical geometry but with a constant vertical profile across the globe in latitude and longitude. In this way, spectra from 1D outputs can be computed. We process each photochemical model's morning and evening terminator vertical 1D chemical profiles separately, taking the average result of the two transmission spectra to produce the final spectra that are compared to the observational data.

In the transmission spectra model, we use opacities generated from the following line lists: H_2O [61], OH [62] CO [63], CO₂ [64], CH₄ [65], CH₃ [66], HCN [67], C₂H₂ [68], C₂H₄ [69], C₂H₆ [70], C₄H₂ [70], C₂ [71], CN [72], CH [73], SO₂ [18], SH [74], SO [75], H₂S [76], NO [77], N₂O [77], NO₂ [77], HCl [70], Na [78], K [78].

Description of Photochemical Models

We use the following 1D thermo-photochemical models to produce the steadystate chemical abundance profiles for the terminators of WASP-39b. All models assume cloud-free conditions and adopt the same temperature profiles, stellar UV flux, eddy diffusion coefficient profile (Extended Data Fig. 3), and zeroflux (closed) boundary conditions. A zenith angle of 83 degrees (an effective zenith angle that matches the terminator-region-mean actinic flux for nearunity optical depth) is assumed for the terminator photochemical modelling.

VULCAN

The 1D kinetics model VULCAN treats thermochemical [47] and photochemical [14] reactions. VULCAN solves the Eulerian continuity equations including chemical sources/sinks, diffusion and advection transport, and condensation. We applied the C–H–N–O–S network⁵ for reduced atmospheres containing 89 neutral C-, H-, O-, N-, and S-bearing species and 1028 total thermochemical reactions (i.e., 514 forward-backward pairs) and 60 photolysis reactions. The sulphur allotropes are simplified into a system of S, S₂, S₃, S₄, and S₈. The sulphur kinetics data is drawn from the NIST and KIDA databases, as well as modelling [12, 79] and ab-initio calculations published in the literature [e.g., 80]. For simplicity and cleaner model comparison, the temperature-dependent UV cross sections [14] are not used in this work. The pathfinding algorithm described in [81] is utilised to identify the important chemical pathways.

KINETICS

The "KINETICS" 1D thermo-photochemical transport model [28] uses the Caltech/JPL KINETICS model [82, 83] to solve the coupled 1D continuity equations describing the chemical production, loss, and vertical transport of

 $^{{}^{5}} https://github.com/exoclime/VULCAN/blob/master/thermo/SNCHO_photo_network.txt$

atmospheric constituents of WASP-39 b. The model contains 150 neutral C-, H-, O-, N-, S-, and Cl-bearing species that interact with each other through 2350 total reactions (i.e., 1175 forward-reverse reaction pairs). These reactions have all been fully reversed through the thermodynamic principle of microscopic reversibility [84], such that the model would reproduce thermochemical equilibrium in the absence of transport and external energy sources, given sufficient integration time. The chemical reaction list involving C-, H-, O-, and N-bearing species is taken directly from [85]. Included for the first time here are 41 sulphur and chlorine species: S, S(1D), S_2 , S_3 , S_4 , S_8 , SH, H₂S, HS₂, H₂S₂, CS, CS₂, HCS, H₂CS, CH₃S, CH₃SH, SO, SO₂, SO₃, S₂O, HOSO₂, H₂SO₄ (gas and condensed), OCS, NS, NCS, HNCS, Cl, Cl₂, HCl, ClO, HOCl, ClCO, ClCO₃, ClS, ClS₂, Cl₂S, ClSH, OSCl, ClSO₂, and SO₂Cl₂. The thermodynamic data of several chlorine- and sulphur-bearing species are not available in previous literature, and we performed ab initio calculations for these species. We first carried out electronic structure calculations at the CBS-QB3 level of theory using Gaussian 09 ([86]) to determine geometric conformations, energies, and vibrational frequencies of the target molecules. Then the thermodynamic properties of these molecules were calculated by Arkane ([87]), a package included in the open-source software RMG v3.1.0 ([88, 89]), with atomic energy corrections, bond corrections, and spin-orbit corrections, based on the CBS-QB3 level of theory as the model chemistry. The reaction rate coefficients and photolysis cross sections for these S and Cl species are derived from Venus studies [90-96], interstellar medium studies [97], Io photochemical models [98, 99], Jupiter cometary-impact models [100, 101], the combustion-chemistry literature [102–105], terrestrial stratospheric compilations [106, 107], and numerous individual laboratory or computational kinetics studies [e.g., 108–112].

ARGO

The 1D thermochemical and photochemical kinetics code, ARGO, originally [113, 114] utilised the Stand2019 network for neutral hydrogen, carbon, nitrogen and oxygen chemistry. ARGO solves the coupled 1D continuity equation including thermochemical-photochemical reactions and vertical transport. The Stand2019 network was expanded by Ref [115] by updating several reactions, incorporating the sulphur network developed by Ref [13], and supplementing it with reactions from Ref [116] and Ref [95], to produce the Stand2020 network. The Stand2020 network includes 2901 reversible reactions and 537 irreversible reactions, involving 480 species composed of H, C, N, O, S, Cl and other elements.

ATMO

The C–H–N–O chemical kinetics scheme from Ref [29] is implemented by Ref [117] in the standard 1D atmosphere model ATMO, which solves for the chemical disequilibrium steady state. As of the time of writing of this article, the sulphur kinetic scheme of ATMO, derived from applied combustion models, is

still at the development and validation stage. Hence, for WASP-39b, we performed ATMO with the C–H–N–O–S thermochemical network from VULCAN [14] along with the photochemical scheme from Ref [15] (an update of the native photochemical scheme from Ref [29]), with the additional 71 photolysis reactions of H₂S, S₂, S₂O, SO, SO₂, CH₃SH, SH, H₂SO, and COS.

Sensitivity Tests

We examine the sensitivity of our chemical outcomes to essential atmospheric properties using VULCAN. For models with various metallicity and C/O ratios, we explore the sensitivity to temperature and vertical mixing by systematically varying the temperature-pressure and eddy diffusion coefficient profiles. Specifically, the temperature throughout the atmosphere is shifted by 50 K and the eddy diffusion coefficients are multiplied/divided by 10. These variations span a range comparable to the temperature differences among radiative transfer models [118] and the uncertainties in parameterising vertical mixing with eddy diffusion coefficients [119, 120]. Regarding our choice of internal heat, we have further conducted tests with different internal temperature, because the quench levels of the main species are at higher levels given the adopted eddy diffusion coefficient. We have also verified that the temperature above the top boundary of the GCM ($\sim 5 \times 10^{-5}$ bar; Extended Data Fig. 3) does not impact the composition below.

Sensitivity to C/O is summarised in Extended Data Fig. 5 where the nominal model has a C/O ratio of 0.55 as in the main text. The averaged abundance of both SO₂ and H₂O in the pressure region relevant for transmission spectrum observations show similar dependencies on C/O, decreasing by a few factors as the C/O increased from sub-solar (0.25) to super-solar (0.75) values. The averaged abundance of SO₂ is not too sensitive to temperature and vertical mixing either, except for C/O = 0.75 where the SO₂ concentration is ~ ppm level, similar to what is found in Figure 4.

Finally, we performed sensitivity tests to the UV irradiation – the ultimate energy source of photochemistry. We first tested the sensitivity to the assumed stellar spectra by performing the same models with the solar spectrum (close to WASP-39) and found negligible differences in the photochemical results. Since the UV spectrum shortward of 295 nm is constructed from stellar proxies rather than directly measured, we then focused on varying the stellar flux in the FUV (1–230 nm) and NUV (230-295) separately. Fig 8 shows that the resulting sulphur species abundances are almost identical when the UV flux is reduced by a factor of 10, broadly consistent with what [12] suggested that the photochemical destruction of H₂S only becomes photon limited when the stellar UV flux is reduced by about two orders of magnitude (for a directly imaged gas giant). On the other hand, while SO and SO₂ are not sensitive to increased NUV, they are significantly depleted with increased FUV. This is owing to that the photodissociation of SO and SO₂ mainly operates in the FUV, and the enhanced FUV can destroy SO and SO_2 , even with the same amount of available OH radicals.

Spectral effects of assuming a vertically uniform SO_2 distribution

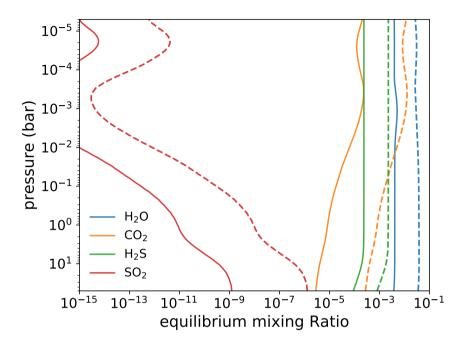
Minor species commonly have VMR varying with altitude in the observable region of the atmosphere, especially those produced or destroyed by photochemistry. Figure 9 demonstrates that assuming a vertically-constant VMR of SO_2 can lead to underestimating its abundances by about an order of magnitude. This is verified by comparing the column-integrated number density from the pressure level relevant for transmission spectroscopy. For example, the terminator-averaged column-integrated number density of SO_2 above 10 mbar by VULCAN is about 1.4×10^{19} , which is equal to a vertically uniform SO_2 with a concentration around 4 ppm. Hence modelling frameworks that assume vertically uniform composition should be treated with caution and would benefit from comparisons with photochemical models, especially for photochemical active species that can exhibit large vertical gradients.

Opacities of sulphur species

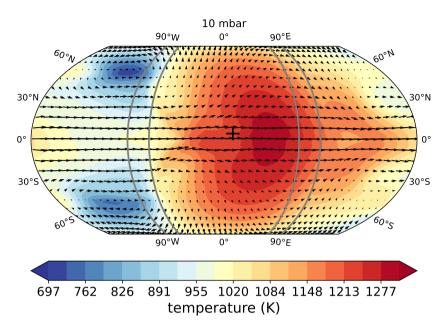
The opacities of sulphur species illustrated in extended data Fig. 7 are compiled from UV cross sections and IR line lists. The room-temperature UV cross sections are taken from the Leiden Observatory database $[121]^6$. The IR opacities include SO₂[122], H₂S[123], SH[124], CS[125], and a newly computed high-temperature line list for SO[126]. The opacity from OCS[127] is currently only available up to room temperature, hence its coverage is likely incomplete in our region of interest.

 $^{^{6} \}rm http://home.strw.leidenuniv.nl/~ewine/photo$

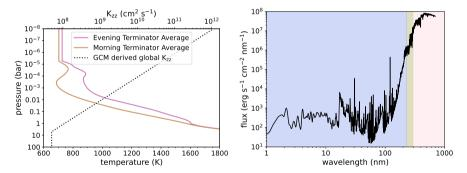
Extended Data



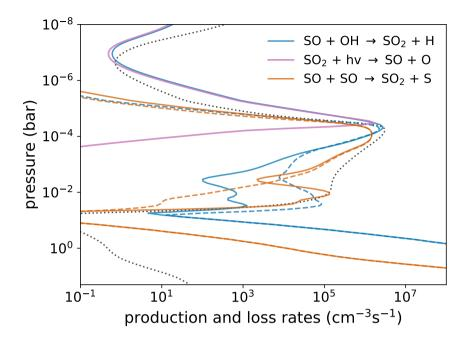
Extended Data Fig. 1 Simulated mixing ratio profiles for a few select chemical species in the atmosphere of WASP-39b under the assumption of thermochemical equilibrium. The volume mixing ratios of H₂O (blue), CO₂ (orange), H₂S (green), and SO₂ (red), as computed by FastChem [128] based on the morning terminator temperature profile, are given for 10 × (solid) and 100 × (dashed) solar metallicity.



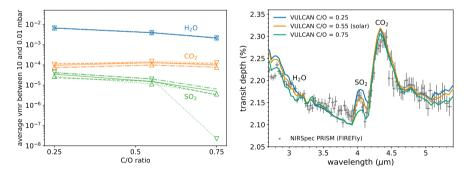
Extended Data Fig. 2 Latitude-longitude temperature-wind map at 10 mbar of the WASP-39b Exo-FMS GCM model. Arrows denote the wind direction and magnitude. The \pm 10° longitudinal regions with respect to the morning and evening terminators are indicated with solid grey lines. The '+' symbol denotes the sub-stellar point.



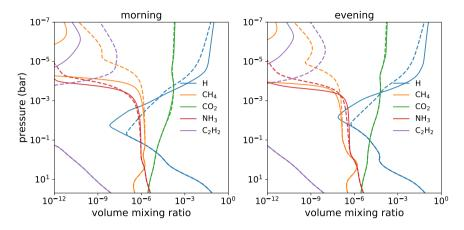
Extended Data Fig. 3 1D Photochemical model input. Left: 1D Temperature-Pressure profiles adopted from the morning and evening terminators averaging all latitudes and $\pm 10^{\circ}$ longitudes (grey-line enclosed regions in Fig. 2) and the global K_{zz} profile (Equation (2) and held constant below the 5-bar level). The temperatures are kept isothermal from those at the top boundary of the GCM around 5×10^{-5} bar when extending to lower pressures ($\sim 10^{-8}$ bar) for photochemical models. Right: Input WASP-39 stellar flux at the surface of the star. The pink shaded region indicates the optical wavelength range where the stellar spectrum is directly measured, whereas the blue and green shaded regions are those constructed from the Sun and HD 20324, respectively.



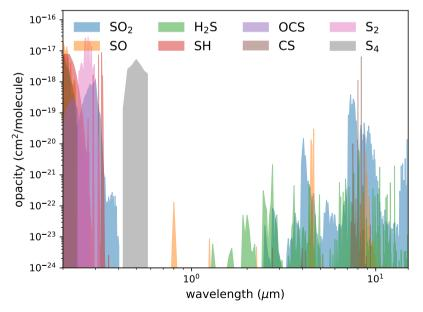
Extended Data Fig. 4 The main source and sink profiles of SO_2 in our WASP-39b model. The reaction rates of the main sources and sinks of SO_2 in the VULCAN morning-terminator model for WASP-39b. The dashed lines of the same colour are the corresponding reverse reactions and the black dotted line indicates the distribution profile (arbitrarily scaled) of SO_2 .



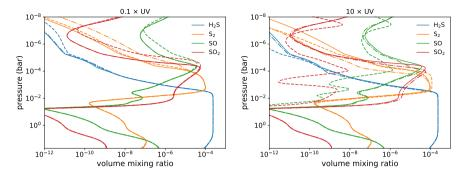
Extended Data Fig. 5 The C/O trends for H₂O, CO₂, SO₂. Same as Fig. 4 but as a function of a function of C/O ratio at 10x Solar metallicity. The left panel shows the averaged VMR between 10 and 0.01 mbar as a function of C/O ratio, where the solar C/O is 0.55. The nominal model is shown in solid lines, whereas the eddy diffusion coefficient (K_{zz}) scaled by 0.1 and 10 are shown in dashed and dashed-dotted lines, respectively. The model for which the whole temperature increased and decreased by 50 K are indicated by the upward and downward facing triangles connected by dotted lines respectively. The right panel displays the morning and evening terminator-averaged theoretical transmission spectra with different C/O ratios compared with the NIRSpec PRISM observation.



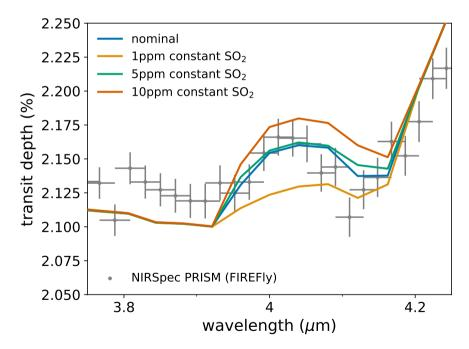
Extended Data Fig. 6 The impact of sulphur on the VMR of other nonsulphur species. Volume mixing ratio profiles of some species in our WASP-39b model that exhibit differences from VULCAN including sulphur kinetics (solid) and without sulphur kinetics (dashed).



Extended Data Fig. 7 The opacities of several sulphur species. Opacities of several sulphur species at 1000 K and 1mbar, except that those in the UV and of OCS are at room temperature.



Extended Data Fig. 8 1D abundance profiles of the main sulphur species with reduced and enhanced UV irradiation. Volume mixing ratio profiles of the main sulphur species in the VULCAN morning-terminator model with $0.1 \times$ (left) and $10 \times$ (right) UV. Our nominal model is shown in solid lines for comparison, while the model with varying FUV (1–230 nm) is shown in dashed line and that with varying NUV (230–295 nm) is shown in dashed-dotted line.



Extended Data Fig. 9 The effects of assuming a vertically uniform distribution of SO_2 . Terminator-averaged theoretical transmission spectra generated from abundance distribution computed by photochemical model VULCAN compared to assuming constant 1, 5, 10 ppm of SO_2 .

Author Affiliations

¹Atmospheric, Oceanic and Planetary Physics, Department of Physics, University of Oxford, Oxford, UK.

²Department of Earth Sciences, University of California, Riverside, California, USA.

³Center for Space and Habitability, University of Bern, Bern, Switzerland.

⁴Center for Astrophysics | Harvard & Smithsonian, Cambridge, USA.

⁵Earth and Planets Laboratory, Carnegie Institution for Science, Washington, DC, USA.

⁶Department of Earth and Planetary Sciences, University of California Santa Cruz, Santa Cruz, CA, USA.

⁷Space Science Institute, Boulder, CO, USA.

⁸University of Exeter, Exeter, UK.

⁹Université de Paris Cité and Univ Paris Est Creteil, CNRS, LISA, F-75013 Paris, France.

¹⁰Université Côte d'Azur, Observatoire de la Côte d'Azur, CNRS, Laboratoire Lagrange, Nice, France.

¹²Institute of Astronomy, University of Cambridge, Cambridge, UK.

 $^{13}{\rm Jet}$ Propulsion Laboratory, California Institute of Technology, Pasadena, CA, USA.

¹⁴Division of Geological and Planetary Sciences, California Institute of Technology, Pasadena, CA, USA.

¹⁵School of Physics, University of Bristol, Bristol, UK.

¹⁶Department of Astronomy & Astrophysics, University of California, Santa Cruz, Santa Cruz, CA, USA.

¹⁷Department of Astronomy & Astrophysics, University of Chicago, Chicago, IL, USA.

 $^{18}{\rm Department}$ of Physics and Institute for Research on Exoplanets, Université de Montréal, Montreal, QC, Canada.

¹⁹School of Earth and Space Exploration, Arizona State University, Tempe, AZ, USA.

²⁰Department of Physics and Astronomy, University College London, United Kingdom.

²¹Space Research Institute, Austrian Academy of Sciences, Graz, Austria.
 ²³Centre for Exoplanet Science, University of St Andrews, St Andrews, UK.

 $^{24}\mathrm{Department}$ of Physics & Astronomy, Johns Hopkins University, Baltimore, MD, USA.

 $^{25}\mathrm{Laboratoire}$ d'Astrophysique de Bordeaux, Université de Bordeaux, Pessac, France.

²⁶Leiden Observatory, University of Leiden, Leiden, The Netherlands.

 $^{27}\mathrm{SRON}$ Netherlands Institute for Space Research, Leiden, the Netherlands.

²⁸Universitäts-Sternwarte, Ludwig-Maximilians-Universität München, München, Germany.

²⁹Exzellenzcluster Origins, München, Germany.

³⁰Department of Earth and Planetary Sciences, Johns Hopkins University, Baltimore, MD, USA.

³²Johns Hopkins APL, Laurel, MD, USA.

³⁴Indian Institute of Technology, Indore, India.

³⁵Anton Pannekoek Institute for Astronomy, University of Amsterdam, Amsterdam, The Netherlands.

³⁶Planetary Science Institute, Tucson, AZ, USA.

³⁷Department of Astrophysical Sciences, Princeton University, Princeton, NJ, USA.

³⁸LSSTC Catalyst Fellow.

³⁹Laboratory for Atmospheric and Space Physics, University of Colorado Boulder, Boulder, CO, USA.

⁴⁰School of Earth and Planetary Sciences (SEPS), National Institute of Science Education and Research (NISER), HBNI, Odisha, India.

⁴¹Department of Physics, Imperial College London, London, UK.

⁴²Imperial College Research Fellow.

⁴³Max Planck Institute for Astronomy, Heidelberg, Germany.

⁴⁵Lunar and Planetary Laboratory, University of Arizona, Tucson, AZ, USA..

⁴⁶Department of Earth, Atmospheric and Planetary Sciences, Massachusetts Institute of Technology, Cambridge, MA, USA.

⁴⁷Kavli Institute for Astrophysics and Space Research, Massachusetts Institute of Technology, Cambridge, MA, USA.

⁴⁸51 Pegasi b Fellow.

⁴⁹Astronomy Department and Van Vleck Observatory, Wesleyan University, Middletown, CT, USA.

⁵⁰Maison de la Simulation, CEA, CNRS, Univ. Paris-Sud, UVSQ, Université Paris-Saclay, Gif-sur-Yvette, France.

 $^{51}\mathrm{Chemistry}$ and Planetary Sciences, Dordt University, Sioux Center, Iowa, USA.

⁵²NHFP Sagan Fellow.

⁵³NASA Goddard Space Flight Center, Greenbelt, MD, USA.

 $^{54}\mathrm{Centre}$ for Exoplanets and Habitability, University of Warwick, Coventry, UK.

⁵⁶Department of Physics, University of Warwick, Coventry, UK.

⁵⁷NASA Ames Research Center, Moffett Field, CA, USA.

⁵⁸Department of Astrophysical and Planetary Sciences, University of Colorado, Boulder, CO, USA.

 $^{59}\mathrm{Department}$ of Physics, New York University Abu Dhabi, Abu Dhabi, UAE.

⁶⁰Center for Astro, Particle and Planetary Physics (CAP3), New York University Abu Dhabi, Abu Dhabi, UAE.

⁶¹School of Physics and Astronomy, University of Leicester, Leicester.

 $^{62}\mathrm{Department}$ of Physics and Astronomy, University of Kansas, Lawrence, KS, USA.

⁶³INAF - Turin Astrophysical Observatory, Pino Torinese, Italy.

⁶⁴Institute of Astronomy, Department of Physics and Astronomy, KU Leuven, Leuven, Belgium.

⁶⁵NSF Graduate Research Fellow.

⁶⁷School of Physics, Trinity College Dublin, Dublin, Ireland.

⁶⁸Planetary Sciences Group, Department of Physics and Florida Space Institute, University of Central Florida, Orlando, Florida, USA.

⁶⁹Department of Astronomy, University of Maryland, College Park, MD, USA.

⁷⁰California Institute of Technology, IPAC, Pasadena, CA, USA.

 $^{71}\mathrm{D}\acute{\mathrm{e}}$ partement d'Astronomie, Université de Genève, Sauverny, Switzerland.

⁷²Department of Physics, Utah Valley University, Orem, UT, USA.

⁷³Steward Observatory, University of Arizona, Tucson, AZ, USA.

⁷⁴Department of Physics and Astronomy, Faculty of Environment Science and Economy, University of Exeter, UK.

⁷⁵Instituto de Astrofísica de Canarias (IAC), Tenerife, Spain.